

Early Childhood HomelessnessState Profiles

Data Collected in 2018-19

Early Childhood Homelessness State Profiles

Data Collected in 2018-19

Prepared for:

U.S. Department of Education
Office of Planning, Evaluation and Policy Development
Office of the Chief Data Officer

Prepared by:

Amy Yamashiro
John McLaughlin
U.S. Department of Education

This publication contains information about and from outside organizations, including hyperlinks and URLs. Inclusion of such information does not constitute an endorsement by the Department.

U.S. Department of Education

Miguel A. Cardona, Ed.D. *Secretary*

Office of Planning, Evaluation and Policy Development

Donna Harris-Aikens
Acting Assistant Secretary

Office of the Chief Data Officer

Gregory Fortelny
Chief Data Officer

May 2021

This report is in the public domain. Authorization to reproduce it in whole or in part is granted. While permission to reprint this publication is not necessary, the citation should be: Yamashiro, Amy & McLaughlin, John (2021). *Early Childhood Homelessness State Profiles: 2018-19.* U.S. Department of Education, Office of Planning, Evaluation and Policy Development, Office of the Chief Data Officer. https://www2.ed.gov/about/offices/list/opepd/ppss/reports.html.

Availability of Alternate Formats

Requests for documents in alternate formats such as Braille or large print should be submitted to the Alternate Format Center by calling 202-260-0852 or by contacting the 504 coordinator via email at om eeos@ed.gov.

Notice to Limited English Proficient Persons

If you have difficulty understanding English, you may request language assistance services for Department information that is available to the public. These language assistance services are available free of charge. If you need more information about interpretation or translation services, please call 1-800-USA-LEARN (1-800-872-5327) (TTY: 1-800-437-0833), or email us at:

<u>Ed.Language.Assistance@ed.gov.</u> Or write to: U.S. Department of Education, Information Resource Center, LBJ Education Building, 400 Maryland Avenue SW, Washington, DC 20202.

Content Contact:

Amy Yamashiro Phone: 202-453-5577

Email: amy.yamashiro@ed.gov

Contents

List of Exhibits	iii
Data Highlights	
Indus divations	1
Introduction	
References	/
Profiles	
National	
Alabama	9
Alaska	10
Arizona	11
Arkansas	12
California	13
Colorado	14
Connecticut	15
Delaware	
District of Columbia	
Florida	18
Georgia	
Hawaii	
Idaho	
Illinois	
Indiana	
lowa	
Kansas	
Kentucky	
Louisiana	
Maine	
Maryland	
Massachusetts	
Michigan	21
Minnesota	
Mississippi	
Missouri	
Montana	
Nebraska	
Nevada	
New Hampshire	
New Jersey	39

	New Mexico	40
	New York	
	North Carolina	
	North Dakota	
	Ohio	
	Oklahoma	
	Oregon	
	Pennsylvania	
	Puerto Rico	
	Rhode Island	
	South Carolina	
	South Dakota	
	Tennessee	
	Texas	
	Utah	
	Vermont	55
	Virginia	
	Washington	
	West Virginia	58
	Wisconsin	
	Wyoming	
Apı	pendix I: Data Sources and Methodology	
	Data Sources	
	Methodology	
	Early Childhood Homelessness	
	Early Childhood Education for Children Experiencing Homelessness	64
	Related Factors	65
	References	65
Apı	pendix II: Federal Definitions of Homelessness	66
	McKinney-Vento Homeless Assistance Act Definition	
	HEARTH Act Definition	67
_		
Apı	pendix III: Federally Funded Early Childhood Programs	
	Head Start	69
	Child Care and Development Fund	69
	Maternal, Infant, and Early Childhood Home Visiting	
	McKinney-Vento Education for Homeless Children and Youth Act	71

List of Exhibits

Exhibit 1:	Number of children under age six by jurisdiction in 2019	3
Exhibit 2:	Number and percentage of children under age six experiencing homelessness by jurisdiction in 2018-19	4
Exhibit 3:	Number and percentage of children under age six experiencing homelessness served by federally funded education programs in 2018-19	5
Exhibit 4:	Percentage of children living in families with high housing cost burden (housing) and children under age six with no resident parent in the labor force (labor) in 2018	6

Data Highlights

This report presents data on children under age six who are experiencing homelessness at the national level and in the 50 States, the District of Columbia, and Puerto Rico. It uses data collected from 2018 to 2019 by the Administration for Children and Families (ACF) and the Office of the Assistant Secretary for Planning and Evaluation (ASPE) within the U.S. Department of Health and Human Services (HHS) and by the U.S. Department of Education (ED). It also includes publicly available data from the U.S. Census Bureau (Census), the U.S. Department of Housing and Urban Development (HUD) (2020), and from the Annie E. Casey Foundation (2018). In January 2016, ACF released Early Childhood Homelessness 50-State Profiles as part of an interagency early childhood workgroup of the U.S. Interagency Council on Homelessness (USICH), which included member agencies ACF and ASPE within HHS, ED, HUD, and the U.S. Department of Agriculture (USDA). ACF released a second state profile report in 2017 and then ED issued annual reports in 2018, 2019, and 2020.² This 2018-19³ report presents the data by jurisdiction to inform policymakers, practitioners, and researchers on young children experiencing homelessness. Homeless children and youths lack a fixed, regular, and adequate nighttime residence. Subtitle VII-B of the McKinney-Vento Homeless Assistance Act (McKinney-Vento) offers support for states, outlying areas, and the Bureau of Indian Education to ensure that children and youth experiencing homelessness have equal access to a free and appropriate public education. It was amended through the Every Student Succeeds Act in 2015, and is administered by ED. Having this data helps policymakers and the public understand the evolving prevalence and nature of early childhood homelessness.

National Level

- In 2018-19, 1,297,513, or 5 percent, 4 of children under age six experienced homelessness.
- In 2018-19, 126,665, or 10 percent, of children under age six experiencing homelessness enrolled in Head Start and Early Head Start, or programs funded with

¹ The 2016 and 2017 reports were prepared by ACF and are no longer available online.

² 2018 Report: https://www2.ed.gov/rschstat/eval/disadv/homeless/early-childhood-homelessness-stateprofiles.pdf; 2019 Report: https://www2.ed.gov/rschstat/eval/disadv/homeless/early-childhood-homelessnessstate-profiles-2019.pdf; 2020 Report: https://www2.ed.gov/rschstat/eval/disadv/homeless/early-childhoodhomelessness-state-profiles-2020.pdf

³ Note: ED collects data by school years (SY), in which SY 2018-19 data go from July 1 to June 30. ACF collects Head Start data by fiscal years (FY), in which FY 2018-19 data go from October 1 to September 30.

⁴ Source: U.S. Department of Education. Total number of homeless students enrolled in LEAs with or without McKinney-Vento subgrants.

⁵ The estimated number of children may be slightly inflated due to a small number of children who receive services from both Head Start/Early Head Start and the McKinney-Vento program. Sources: U.S. Department of Education. Homeless children and youth served by McKinney-Vento subgrants, and the HHS, ACF, Office of Head Start. Program information report: Total number of children experiencing homelessness that were served during the enrollment year.

McKinney-Vento subgrants. Note this enrollment rate does not include children enrolled in early childhood programs that are state and locally funded.

- In 2018, 31 percent of families with children under age 18 were experiencing a "high housing cost burden" (defined as spending 30 percent or more of monthly income on housing expenses).6
- In 2018, 8 percent of children under age six had no resident parent in the labor force in the United States.⁷

State Level

- In 2018-19, more than 100,000 children under age six experienced homelessness in California, New York, and Texas (ranging from 4.22 to 10.11 percent). More than 30,000 children under age six experienced homelessness in Florida, Georgia, Illinois, Michigan, Missouri, Ohio, and Washington (ranging from 3.75 to 7.28 percent).8
- In 2018-19, more than 5,000 children under age six experiencing homelessness were served by Head Start and Early Head Start, or programs funded with McKinney-Vento subgrants in California, Illinois, New York, Ohio, Pennsylvania, and Texas (ranging from 7.25 to 36.48 percent).9
- Ten states or jurisdictions (California, Connecticut, Delaware, District of Columbia, Florida, Hawaii, Nevada, New Jersey, New York, and Rhode Island) had one-third or more of families with children under age 18 experiencing a high housing cost burden in 2018.¹⁰
- Thirteen states or jurisdictions (Alabama, Arizona, Arkansas, Hawaii, Kentucky, Louisiana, Mississippi, New Mexico, Puerto Rico, Rhode Island, Tennessee, Texas, and West Virginia) had 10 percent or more of children under age six whose resident parents were not in the civilian labor force in 2018. 11

⁶ Source: The Annie E. Casey Foundation, KIDS COUNT data center. Children living in households with a high housing cost burden.

⁷ Source: The Annie E. Casey Foundation, KIDS COUNT data center. Children under age six with no resident parent in the labor force in the United States.

Source: U.S. Department of Education. Total number of homeless students enrolled in LEAs with or without McKinney-Vento subgrants.

⁹ Sources: U.S. Department of Education. Homeless children and youth served by McKinney-Vento subgrants, and the HHS, ACF, Office of Head Start. Program information report: Total number of children experiencing homelessness that were served during the enrollment year.

¹⁰ Source: The Annie E. Casey Foundation, KIDS COUNT data center. Children living in households with a high housing cost burden.

¹¹ Source: The Annie E. Casey Foundation, KIDS COUNT data center. Children under age six with no resident parent in the labor force in the United States.

Introduction

Homelessness is a reality for many families with young children in the United States. Children and youths experiencing homelessness lack a fixed, regular, and adequate nighttime residence. In 2018, about a third of all people who stayed in a shelter were families with children, and nearly half of children served by the U.S. Department of Housing and Urban Development (HUD)-funded emergency and transitional housing providers were age five or younger (HUD, 2020). Furthermore, children under the age of one make up less than 6 percent of the overall child population in the United States, yet they constitute 10 percent of the child population served by HUD-funded shelters (U.S. Census Bureau, 2020; HUD, 2020). In 2019, there were nearly 24 million children under age six in the United States (Exhibit 1). In 2018-19, 12 nearly 1.3 million, or 6 percent, of children under age six were experiencing homelessness (Exhibit 2), and of these, 126,665, or 10 percent, were served by federally-funded education programs (Exhibit 3).

In January 2016, the Administration for Children and Families (ACF) released Early Childhood Homelessness 50-State Profiles 13 as part of an interagency early childhood workgroup of the U.S. Interagency Council on Homelessness (USICH). ¹⁴ ACF released a second state profile in 2017, and then the U.S. Department of Education (ED) issued reports in 2018, 2019, and 2020. This report presents the publicly available data collected in 2018-19 by ED, in 2019 by the U.S. Census Bureau (Census), and in 2018 by the Annie E. Casey Foundation. Its purpose is to inform policymakers, practitioners, and researchers on the change in the size and service coverage of young children experiencing homelessness in 2018-19.

Research has established a strong connection between a young child's early experiences and brain development. The early years of life can provide a strong or weak foundation for all future learning, behavior, and health (National Scientific Council on the Developing Child, 2007). For example, "critical aspects of brain architecture begin to be shaped by experience before and soon after birth, and many fundamental aspects of that architecture are established well before a child enters school" (p. 1). 17 Homelessness in early childhood is associated with poor academic achievement and engagement in elementary school (Perlman & Fantuzzo,

¹² Data from HHS are reported by school year (i.e., 2016-17). Data from the KIDS COUNT Data Center, the U.S. Census Bureau, and HUD are reported for the calendar, rather than school, year.

¹³ The 2016 and 2017 reports were prepared by ACF and are no longer available online.

¹⁴ Member agencies included ACF, the Office of the Assistant Secretary for Planning and Evaluation (ASPE) for the U.S. Department of Health and Human Services, the U.S. Department of Education (ED), HUD, and the U.S. Department of Agriculture (USDA).

¹⁵ 2018 Report: https://www2.ed.gov/rschstat/eval/disadv/homeless/early-childhood-homelessness-stateprofiles.pdf; 2019 Report: https://www2.ed.gov/rschstat/eval/disadv/homeless/early-childhood-homelessnessstate-profiles-2019.pdf; 2020 Report: https://www2.ed.gov/rschstat/eval/disadv/homeless/early-childhoodhomelessness-state-profiles-2020.pdf

¹⁶ National Scientific Council on the Developing Child (2007). The Timing and Quality of Early Experiences Combine to Shape Brain Architecture: Working Paper No. 5. Retrieved from www.developingchild.harvard.edu

¹⁷ Ibid.

2010). Additionally, experiences of homelessness are associated with social-emotional delays among young children (Haskett et al., 2015) and poor classroom-based social skills in elementary school (Brumley et al., 2015). These findings underscore the importance of ensuring that young children who experience homelessness have access to evidence-based and promising educational experiences that research shows are critical to improving the long-term educational outcomes of children.

This report presents data collected in 2018-19 to provide a snapshot of children under age six who are experiencing homelessness at the national level. The data are from the 50 States, the District of Columbia, and Puerto Rico; limited information is also available for other selected U.S. territories. The following data are presented by state:

- Number of children under age six by jurisdiction in 2019 (Exhibit 1)
- Number and percentage of children under age six experiencing homelessness by jurisdiction in 2018-19 (Exhibit 2)
- Number and percentage of children under age six experiencing homelessness served by federally funded education programs in 2018-19 (i.e., Head Start¹⁸ and McKinney-Vento Homeless Assistance Act¹⁹ subgrants) (Exhibit 3)

This report also includes two indicators on related factors: the percentage of families experiencing a "high housing cost burden" (defined as spending 30 percent or more of monthly income on housing expenses) and the percentage of young children under age six with "no resident parent in U.S. labor force" (Exhibit 4). Data on these related factors are not available for the U.S. Virgin Islands, Guam, American Samoa, and the Commonwealth of the Northern Mariana Islands. HHS provides information about the number of children experiencing homelessness served by Head Start and Early Head Start in these areas.²⁰

¹⁸ Head Start, a comprehensive child development program with the overall goal of increasing the school readiness of young children from birth to age five in low-income families, is administered by HHS through the Office of Head Start at the ACF. Please note that this rate does not yet include children served by HHS's Child Care and Development Fund, but that such data will be available in future years.

¹⁹ The Secretary of Education is authorized to make grants to States for the education of children and youth by Subtitle VII-B of the McKinney-Vento Homeless Assistance Act.

²⁰ The Secretary is authorized to reserve .1 percent of the amount appropriated for each fiscal year to be allocated among the U.S. Virgin Islands, Guam, American Samoa, and the Commonwealth of the Northern Mariana Islands, according to their respective need for assistance, as determined by the Secretary. (42 U.S.C. § 11432 (Section 722(c)(2)(A)).) of the McKinney-Vento Homeless Assistance Act (42 U.S.C. § 11432(c)(2)(A))). The Secretary transfers 1 percent of the amount appropriated for each fiscal year to the Department of the Interior for programs for Indian students served by schools funded by the Secretary of the Interior. (Section 722(c)(2)(B)(i) of the McKinney-Vento Homeless Assistance Act (42 U.S.C. § 11432(c)(2)(B)(i)).))).

Exhibit 1. Number of children under age six by jurisdiction in 2019

Jurisdiction	Number	
Alabama	353,925	
Alaska	61,494	
Arizona	520,646	
Arkansas	226,868	
California	2,877,174	
Colorado	400,671	
Connecticut	219,776	
Delaware	65,825	
District of Columbia	53,330	
Florida	1,373,213	
Georgia	791,581	
Hawaii	102,773	
Idaho	140,265	
Illinois	899,185	
Indiana	504,458	
Iowa	236,020	
Kansas	224,162	
Kentucky	328,266	
Louisiana	363,049	
Maine	76,842	
Maryland	435,183	
Massachusetts	430,159	
Michigan	683,798	
Minnesota	424,820	
Mississippi	220,890	
Missouri	444,058	

Number	
74,016	
157,754	
223,663	
76,875	
619,743	
146,923	
1,350,416	
734,550	
64,724	
833,142	
308,973	
276,001	
842,742	
146,455	
65,457	
353,082	
73,567	
491,248	
2,406,755	
299,171	
35,273	
608,289	
550,167	
112,986	
398,733	
42,283	
23,751,419	·
	74,016 157,754 223,663 76,875 619,743 146,923 1,350,416 734,550 64,724 833,142 308,973 276,001 842,742 146,455 65,457 353,082 73,567 491,248 2,406,755 299,171 35,273 608,289 550,167 112,986 398,733 42,283

Exhibit reads: In 2019, Alabama had 353,925 children under age six.

Source: U.S. Census Bureau, Population Division. Annual Estimates of the Civilian Population by Single Year of Age and Sex for the United States and States. Data for 2019.

Exhibit 2. Number and percentage of children under age six experiencing homelessness by iurisdiction in 2018-19

jurisdiction in 2018-1					
Jurisdiction	Number	Percentage	Jurisdiction	Number	Percentage
Alabama	15,508	4.4	Montana	4,032	5.4
Alaska	3,381	5.5	Nebraska	4,072	2.6
Arizona	20,233	3.9	Nevada	17,531	7.8
Arkansas	13,236	5.8	New Hampshire	3,812	5.0
California	261,323	9.1	New Jersey	12,942	2.1
Colorado	20,038	5.0	New Mexico	10,788	7.3
Connecticut	4,403	2.0	New York	136,550	10.1
Delaware	3,435	5.2	North Carolina	32,189	4.4
District of Columbia	5,337	10.0	North Dakota	2,426	3.7
Florida	85,985	6.3	Ohio	31,207	3.7
Georgia	36,796	4.6	Oklahoma	21,294	6.9
Hawaii	3,429	3.3	Oregon	21,512	7.8
Idaho	7,471	5.3	Pennsylvania	29,995	3.6
Illinois	51,329	5.7	Puerto Rico	4,528	3.1
Indiana	17,429	3.5	Rhode Island	1,409	2.2
Iowa	6,918	2.9	South Carolina	11,747	3.3
Kansas	7,826	3.5	South Dakota	1,796	2.4
Kentucky	22,424	6.8	Tennessee	18,692	3.8
Louisiana	15,825	4.4	Texas	101,583	4.2
Maine	2,430	3.2	Utah	13,086	4.4
Maryland	14,862	3.4	Vermont	909	2.6
Massachusetts	23,233	5.4	Virginia	19,218	3.2
Michigan	32,743	4.8	Washington	37,623	6.8
Minnesota	15,946	3.8	West Virginia	9,736	8.6
Mississippi	6,709	3.0	Wisconsin	16,537	4.1
Missouri	32,340	7.3	Wyoming	1,708	4.0
			National	1,297,513	5.5

Exhibit reads: In 2018-19, Alabama had 15,508 children under age six experiencing homelessness, or 4.4 percent of the total early childhood population across the state.

Note: The estimated numbers and percentages of children under age six experiencing homelessness were calculated by applying the methodology used by the National Center for Family Homelessness in America's Youngest Outcasts: A Report Card on Child Homelessness (Bassuk, DeCandia, Beach, & Berman, 2014).

Source: U.S. Department of Education. Total number of homeless students enrolled in local educational agencies (LEAs) with or without McKinney-Vento subgrants, in 2018–19. [Data set]. Retrieved July 23, 2020, from EDFacts.

Exhibit 3. Number and percentage of children under age six experiencing homelessness served by federally funded education programs in 2018-19

Jurisdiction	Number	Percentage	_ Jurisdiction	Number	Percentage
Alabama	465	3.0	Montana	1,209	30.0
Alaska	446	13.2	Nebraska	596	14.6
Arizona	1,075	5.3	Nevada	1,558	8.9
Arkansas	1,207	9.1	New Hampshire	332	8.7
California	18,953	7.3	New Jersey	1,595	12.3
Colorado	2,329	11.6	New Mexico	577	5.3
Connecticut	566	12.9	New York	11,631	8.5
Delaware	238	6.9	North Carolina	2,639	8.2
District of Columbia	1,300	24.4	North Dakota	342	14.1
Florida	4,619	5.4	Ohio	5,388	17.3
Georgia	1,607	4.4	Oklahoma	1,804	8.5
Hawaii	292	8.5	Oregon	4,367	20.3
Idaho	967	12.9	Pennsylvania	10,941	36.5
Illinois	5,373	10.5	Puerto Rico	450	9.9
Indiana	1,315	7.5	Rhode Island	155	11.0
Iowa	730	10.6	_South Carolina	1,391	11.8
Kansas	1,583	20.2	South Dakota	1,021	56.9
Kentucky	1,504	6.7	Tennessee	1,242	6.6
Louisiana	1,666	10.5	Texas	10,215	10.1
Maine	338	13.9	Utah	660	5.0
Maryland	1,241	8.4	Vermont	368	40.5
Massachusetts	3,189	13.7	Virginia	1,787	9.3
Michigan	3,810	11.6	Washington	3,280	8.7
Minnesota	2,350	14.7	West Virginia	1,107	11.4
Mississippi	223	3.3	Wisconsin	2,825	17.1
Missouri	1,494	4.6	_Wyoming	305	17.9
			National	126,665	9.8

Exhibit reads: In 2018-19, Alabama had 465 children under age six experiencing homelessness who were served by federally funded early childhood programs, or 3.0 percent of the total early childhood homeless population across the state.

Note: This table presents the number and percentage of children under age six experiencing homelessness who were served by Head Start/Early Head Start and/or by the McKinney-Vento program in 2018-19.

Source: U.S. Department of Education. Homeless children and youth served by McKinney-Vento subgrants-Ages birth through 2; and Total number of homeless students enrolled in LEAs with or without McKinney-Vento subgrants—Ages 3 to 5: 2018-19. [Data set]. U.S. Department of Health and Human Services, Administration for Children and Families, Office of Head Start. (2019). Program information report: Total number of children experiencing homelessness that were served during the enrollment year.

Exhibit 4. Percentage of children living in families with a high housing cost burden and children under age six with no resident parent in the labor force in 2018

Jurisdiction	High Housing Cost Burden	No Resident Parent in U.S. Labor	Jurisdiction	High Housing Cost Burden	No Resident Parent in U.S. Labor
Alabama	26	Force 11	Mantana	24	Force
			Montana		6
Alaska Arizona	25 29	9	Nebraska Nevada	21	5 8
		10		33	
Arkansas California	26 42		New Hampshire	27 36	7 7
			New Jersey		
Colorado	30	5	New Mexico	26	14
Connecticut	35	7	New York	38	9
Delaware	33	9 S	North Carolina	27	<u>9</u> 5
District of Columbia	37		North Dakota	18	
Florida	37	9	Ohio	25	9
Georgia	30	8	Oklahoma	25	9
Hawaii	35	10	Oregon	32	7
Idaho	24	4	Pennsylvania	27	7
Illinois	29	6	Puerto Rico	29	28
Indiana	22	7	Rhode Island	35	10
Iowa	19	5	South Carolina	27	9
Kansas	22	6	South Dakota	20	8
Kentucky	25	11	Tennessee	29	11
Louisiana	31	13	Texas	32	10
Maine	22	7	<u>Utah</u>	23	4
Maryland	31	7	Vermont	26	6
Massachusetts	31	6	Virginia	29	8
Michigan	25	8	Washington	30	6
Minnesota	21	4	West Virginia	24	14
Mississippi	27	11	Wisconsin	23	6
Missouri	23	7	_ Wyoming	20	7
<u> </u>			National	31	8

Exhibit reads: In 2018, Alabama had 26 percent of children under age 18 living in families spending 30 percent or more of monthly income on housing expenses, and the state had 11 percent of children under age six with no resident parent in the labor force.

Notes: This table presents the percentage of children under age 18 living in families spending 30 percent or more of monthly income on housing expenses and the percentage of children under age six whose resident parents were not in the civilian labor force. Estimates suppressed when the confidence interval around the percentage is greater than or equal to 10 percentage points.

Source: The Annie E. Casey Foundation, KIDS COUNT data center. Retrieved from http://datacenter.kidscount.org/.

References

Brumley, B., Fantuzzo, J., Perlman, S., & Zager, M. L. (2015). The unique relations between early homelessness and educational well-being: An empirical test of the continuum of risk hypothesis. Children and Youth Services Review, 48: 31-37. Retrieved from https://www.ncbi.nlm.nih.gov/pmc/articles/PMC4283848/

Haskett, M. E., Armstrong, J., & Tisdale, J. (2015). Developmental status and social-emotional functioning of young children experiencing homelessness. Early Childhood Education Journal, 44: 119-125. Retrieved from https://link.springer.com/article/10.1007/s10643-015-0691-8

Perlman, S.M. & Fantuzzo, J.W. (2010). Timing and influence of early experiences of child maltreatment and homelessness on children's educational well-being. Children and Youth Services Review, 32(6): 874-883. Retrieved from https://www.sciencedirect.com/science/article/pii/S0190740910000502

National Scientific Council on the Developing Child. (2007). The Timing and Quality of Early Experiences Combine to Shape Brain Architecture: Working Paper No. 5. Retrieved from https://www.developingchild.harvard.edu

U.S. Census Bureau. (2020). Annual Estimates of the Civilian Population by Single Year of Age and Sex for the United States and States: April 1, 2010, to July 1, 2019. Retrieved from https://www.census.gov/data/tables/time-series/demo/popest/2010s-state-detail.html

U.S. Department of Housing and Urban Development (2020). 2018 annual homeless assessment report, part 2: Estimates of homelessness in the U.S. Retrieved from https://www.huduser.gov/portal/sites/default/files/pdf/2018-AHAR-Part-2.pdf

Early Childhood Homelessness

Children under age 6

Total population²

23,751,419

Estimated number experiencing homelessness³

1,297,513

or

1 in 18 children



Related Factors

Families experiencing homelessness, whether chronic or episodic, often face other barriers to affordable housing. By understanding these related challenges, states can create sustainable and proactive policy solutions that better address homelessness in their communities.



31% of families with children under 18 have a high housing cost burden⁴



8% of children under age six had no resident parent in the U.S. labor force⁴

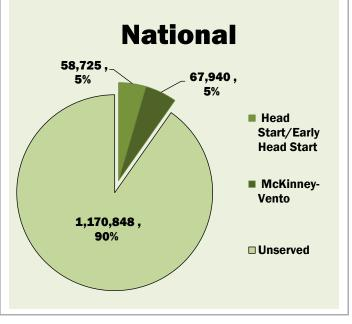
Early Childhood Education

for Children Experiencing Homelessness

Children under age 6

experiencing homelessness

10% <u>served</u> by Head Start/Early Head Start or McKinney-Vento funded ECE programs in 2019⁵



For detailed information on indicator definitions, data sources, and methodology, please see Appendix III.

- McCoy-Roth, M., Mackintosh, B.B., & Murphey, D. (2012). When the bough breaks: The effects of homelessness on young children. Early Childhood Highlights, p. 3. https://www.childtrends.org/wp-content/uploads/2012/02/2012-08EffectHomelessnessChildren.pdf
- 2. U.S. Census Bureau, Population Division. (June 2020). SC-EST2019-AGESEX-CIV: Annual Estimates of the Civilian Population by Single Year of Age and Sex for the United States and States: April 1, 2010 to July 1, 2019. https://www.census.gov/data/tables/time-series/demo/popest/2010s-state-detail.html
- Calculations by authors using methodology established by Bassuk, et al. (2014) and 2019 data from U.S. Department of Education and U.S. Department of Housing and Urban Development.
- 4. Data from the Annie E. Casey Foundation KIDS COUNT data center.
- 5. Data from U.S. Department of Education. (2020). Consolidated State Performance Reports, Part I and U.S. Department of Health and Human Services, Administration for Children and Families. Retrieved July 23 2020. Program Information Reports. Data on children under 6 experiencing homelessness served through Federally-funded child care & home visiting programs collected for the first time in 2017. Percentages in the pie chart may not sum to 100 because of rounding.



Early Childhood Homelessness

Children under age 6

Total population²

353,925

Estimated number experiencing homelessness³

15,508

or

1 in 23 children



Related Factors

Families experiencing homelessness, whether chronic or episodic, often face other barriers to affordable housing. By understanding these related challenges, states can create sustainable and proactive policy solutions that better address homelessness in their communities.



26% of families with children under 18 have a high housing cost burden⁴



11% of children under age six had no resident parent in the U.S. labor force⁴

Early Childhood Education

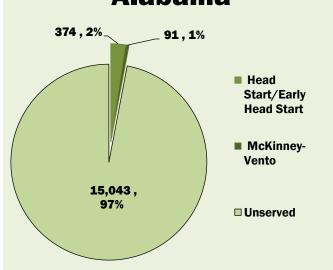
for Children Experiencing Homelessness

Children under age 6

experiencing homelessness

3 served by Head Start/Early Head Start or McKinney-Vento funded ECE programs in 2019⁵

Alabama



For detailed information on indicator definitions, data sources, and methodology, please see Appendix III.

- McCoy-Roth, M., Mackintosh, B.B., & Murphey, D. (2012). When the bough breaks: The effects of homelessness on young children. Early Childhood Highlights, p. 3. https://www.childtrends.org/wp-content/uploads/2012/02/2012-08EffectHomelessnessChildren.pdf
- 2. U.S. Census Bureau, Population Division. (June 2020). SC-EST2019-AGESEX-CIV: Annual Estimates of the Civilian Population by Single Year of Age and Sex for the United States and States: April 1, 2010 to July 1, 2019. https://www.census.gov/data/tables/time-series/demo/popest/2010s-state-detail.html
- Calculations by authors using methodology established by Bassuk, et al. (2014) and 2019 data from U.S. Department of Education and U.S. Department of Housing and Urban Development.
- 4. Data from the Annie E. Casey Foundation KIDS COUNT data center.
- 5. Data from U.S. Department of Education. (2020). Consolidated State Performance Reports, Part I and U.S. Department of Health and Human Services, Administration for Children and Families. Retrieved July 23 2020. Program Information Reports. Data on children under 6 experiencing homelessness served through Federally-funded child care & home visiting programs collected for the first time in 2017. Percentages in the pie chart may not sum to 100 because of rounding.



Early Childhood Homelessness

Children under age 6

Total population²

61,494

Estimated number experiencing homelessness³

3,381

1 in 18 children



Related Factors

Families experiencing homelessness, whether chronic or episodic, often face other barriers to affordable housing. By understanding these related challenges, states can create sustainable and proactive policy solutions that better address homelessness in their communities.



25% of families with children under 18 have a high housing cost burden4



9% of children under age six had no resident parent in the U.S. labor force4

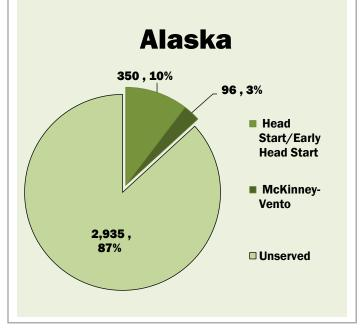
Early Childhood Education

for Children Experiencing Homelessness

Children under age 6

experiencing homelessness

13% served by Head Start/Early Head Start or McKinney-Vento funded ECE programs in 20195



- 1. McCoy-Roth, M., Mackintosh, B.B., & Murphey, D. (2012). When the bough breaks: The effects of homelessness on young children. Early Childhood Highlights, p. 3. https://www.childtrends.org/wp-content/ uploads/2012/02/2012-08EffectHomelessnessChildren.pdf
- 2. U.S. Census Bureau, Population Division. (June 2020). SC-EST2019-AGESEX-CIV: Annual Estimates of the Civilian Population by Single Year of Age and Sex for the United States and States: April 1, 2010 to July 1, 2019. https://www.census.gov/data/tables/time-series/demo/ popest/2010s-state-detail.html
- 3. Calculations by authors using methodology established by Bassuk, et al. (2014) and 2019 data from U.S. Department of Education and U.S. Department of Housing and Urban Development.
- 4. Data from the Annie E. Casey Foundation KIDS COUNT data center.
- 5. Data from U.S. Department of Education. (2020). Consolidated State Performance Reports, Part I and U.S. Department of Health and Human Services, Administration for Children and Families. Retrieved July 23 2020. Program Information Reports. Data on children under 6 experiencing homelessness served through Federally-funded child care & home visiting programs collected for the first time in 2017. Percentages in the pie chart may not sum to 100 because of rounding.



Early Childhood Homelessness

Children under age 6

Total population²

520,646

Estimated number experiencing homelessness³

20,233

or

1 in 26 children



Related Factors

Families experiencing homelessness, whether chronic or episodic, often face other barriers to affordable housing. By understanding these related challenges, states can create sustainable and proactive policy solutions that better address homelessness in their communities.



29% of families with children under 18 have a high housing cost burden⁴



10% of children under age six had no resident parent in the U.S. labor force⁴

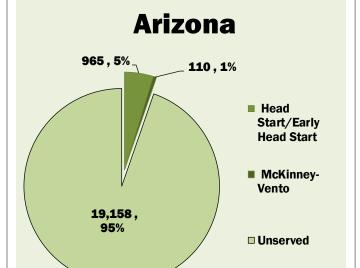
Early Childhood Education

for Children Experiencing Homelessness

Children under age 6

experiencing homelessness

5% <u>served</u> by Head Start/Early Head Start or McKinney-Vento funded ECE programs in 2019⁵



For detailed information on indicator definitions, data sources, and methodology, please see Appendix III.

- McCoy-Roth, M., Mackintosh, B.B., & Murphey, D. (2012). When the bough breaks: The effects of homelessness on young children. Early Childhood Highlights, p. 3. https://www.childtrends.org/wp-content/uploads/2012/02/2012-08EffectHomelessnessChildren.pdf
- 2. U.S. Census Bureau, Population Division. (June 2020). SC-EST2019-AGESEX-CIV: Annual Estimates of the Civilian Population by Single Year of Age and Sex for the United States and States: April 1, 2010 to July 1, 2019. https://www.census.gov/data/tables/time-series/demo/popest/2010s-state-detail.html
- Calculations by authors using methodology established by Bassuk, et al. (2014) and 2019 data from U.S. Department of Education and U.S. Department of Housing and Urban Development.
- 4. Data from the Annie E. Casey Foundation KIDS COUNT data center.
- 5. Data from U.S. Department of Education. (2020). Consolidated State Performance Reports, Part I and U.S. Department of Health and Human Services, Administration for Children and Families. Retrieved July 23 2020. Program Information Reports. Data on children under 6 experiencing homelessness served through Federally-funded child care & home visiting programs collected for the first time in 2017. Percentages in the pie chart may not sum to 100 because of rounding.



Early Childhood Homelessness

Children under age 6

Total population²

226,868

Estimated number experiencing homelessness³

13,236

or

1 in 17 children



Related Factors

Families experiencing homelessness, whether chronic or episodic, often face other barriers to affordable housing. By understanding these related challenges, states can create sustainable and proactive policy solutions that better address homelessness in their communities.



26% of families with children under 18 have a high housing cost burden⁴



10% of children under age six had no resident parent in the U.S. labor force⁴

Early Childhood Education

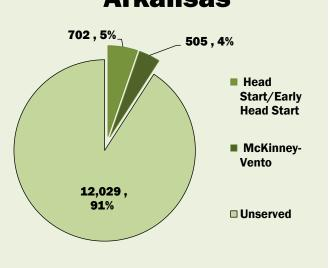
for Children Experiencing Homelessness

Children under age 6

experiencing homelessness

9% served by Head Start/Early Head Start or McKinney-Vento funded ECE programs in 2019⁵

Arkansas



For detailed information on indicator definitions, data sources, and methodology, please see Appendix III.

- McCoy-Roth, M., Mackintosh, B.B., & Murphey, D. (2012). When the bough breaks: The effects of homelessness on young children. Early Childhood Highlights, p. 3. https://www.childtrends.org/wp-content/uploads/2012/02/2012-08EffectHomelessnessChildren.pdf
- 2. U.S. Census Bureau, Population Division. (June 2020). SC-EST2019-AGESEX-CIV: Annual Estimates of the Civilian Population by Single Year of Age and Sex for the United States and States: April 1, 2010 to July 1, 2019. https://www.census.gov/data/tables/time-series/demo/popest/2010s-state-detail.html
- Calculations by authors using methodology established by Bassuk, et al. (2014) and 2019 data from U.S. Department of Education and U.S. Department of Housing and Urban Development.
- 4. Data from the Annie E. Casey Foundation KIDS COUNT data center.
- 5. Data from U.S. Department of Education. (2020). Consolidated State Performance Reports, Part I and U.S. Department of Health and Human Services, Administration for Children and Families. Retrieved July 23 2020. Program Information Reports. Data on children under 6 experiencing homelessness served through Federally-funded child care & home visiting programs collected for the first time in 2017. Percentages in the pie chart may not sum to 100 because of rounding.



Early Childhood Homelessness

Children under age 6

Total population²

2,877,174

Estimated number experiencing homelessness³

261,323

or

1 in 11 children



Related Factors

Families experiencing homelessness, whether chronic or episodic, often face other barriers to affordable housing. By understanding these related challenges, states can create sustainable and proactive policy solutions that better address homelessness in their communities.



42% of families with children under 18 have a high housing cost burden⁴



9% of children under age six had no resident parent in the U.S. labor force⁴

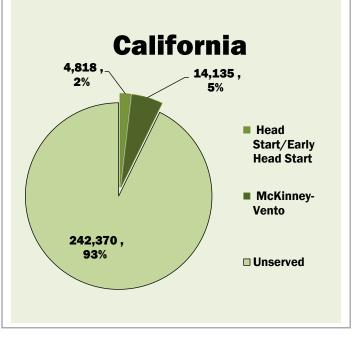
Early Childhood Education

for Children Experiencing Homelessness



experiencing homelessness

7% <u>served</u> by Head Start/Early Head Start or McKinney-Vento funded ECE programs in 2019⁵



For detailed information on indicator definitions, data sources, and methodology, please see Appendix III.

- McCoy-Roth, M., Mackintosh, B.B., & Murphey, D. (2012). When the bough breaks: The effects of homelessness on young children. Early Childhood Highlights, p. 3. https://www.childtrends.org/wp-content/uploads/2012/02/2012-08EffectHomelessnessChildren.pdf
- 2. U.S. Census Bureau, Population Division. (June 2020). SC-EST2019-AGESEX-CIV: Annual Estimates of the Civilian Population by Single Year of Age and Sex for the United States and States: April 1, 2010 to July 1, 2019. https://www.census.gov/data/tables/time-series/demo/popest/2010s-state-detail.html
- Calculations by authors using methodology established by Bassuk, et al. (2014) and 2019 data from U.S. Department of Education and U.S. Department of Housing and Urban Development.
- 4. Data from the Annie E. Casey Foundation KIDS COUNT data center.
- 5. Data from U.S. Department of Education. (2020). Consolidated State Performance Reports, Part I and U.S. Department of Health and Human Services, Administration for Children and Families. Retrieved July 23 2020. Program Information Reports. Data on children under 6 experiencing homelessness served through Federally-funded child care & home visiting programs collected for the first time in 2017. Percentages in the pie chart may not sum to 100 because of rounding.



Early Childhood Homelessness

Children under age 6

Total population²

400,671

Estimated number experiencing homelessness³

20,038

or

1 in 20 children



Related Factors

Families experiencing homelessness, whether chronic or episodic, often face other barriers to affordable housing. By understanding these related challenges, states can create sustainable and proactive policy solutions that better address homelessness in their communities.



30% of families with children under 18 have a high housing cost burden⁴



5% of children under age six had no resident parent in the U.S. labor force⁴

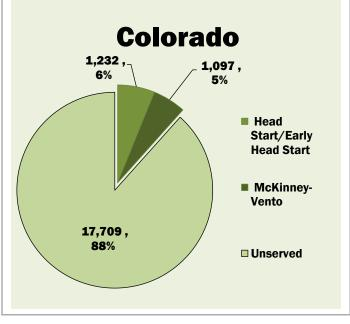
Early Childhood Education

for Children Experiencing Homelessness

Children under age 6

experiencing homelessness

12% served by Head Start/Early Head Start or McKinney-Vento funded ECE programs in 2019⁵



For detailed information on indicator definitions, data sources, and methodology, please see Appendix III.

- 1. McCoy-Roth, M., Mackintosh, B.B., & Murphey, D. (2012). When the bough breaks: The effects of homelessness on young children. Early Childhood Highlights, p. 3. https://www.childtrends.org/wp-content/uploads/2012/02/2012-08EffectHomelessnessChildren.pdf
- 2. U.S. Census Bureau, Population Division. (June 2020). SC-EST2019-AGESEX-CIV: Annual Estimates of the Civilian Population by Single Year of Age and Sex for the United States and States: April 1, 2010 to July 1, 2019. https://www.census.gov/data/tables/time-series/demo/popest/2010s-state-detail.html
- Calculations by authors using methodology established by Bassuk, et al. (2014) and 2019 data from U.S. Department of Education and U.S. Department of Housing and Urban Development.
- 4. Data from the Annie E. Casey Foundation KIDS COUNT data center.
- 5. Data from U.S. Department of Education. (2020). Consolidated State Performance Reports, Part I and U.S. Department of Health and Human Services, Administration for Children and Families. Retrieved July 23 2020. Program Information Reports. Data on children under 6 experiencing homelessness served through Federally-funded child care & home visiting programs collected for the first time in 2017. Percentages in the pie chart may not sum to 100 because of rounding.



Early Childhood Homelessness

Children under age 6

Total population²

219,776

Estimated number experiencing homelessness³

4,403

or

1 in 50 children



Related Factors

Families experiencing homelessness, whether chronic or episodic, often face other barriers to affordable housing. By understanding these related challenges, states can create sustainable and proactive policy solutions that better address homelessness in their communities.



35% of families with children under 18 have a high housing cost burden⁴



7% of children under age six had no resident parent in the U.S. labor force⁴

Early Childhood Education

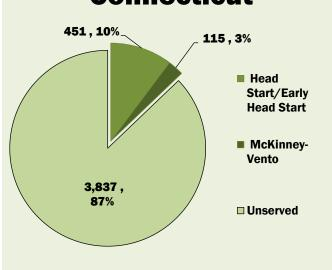
for Children Experiencing Homelessness

Children under age 6

experiencing homelessness

13% <u>served</u> by Head Start/Early Head Start or McKinney-Vento funded ECE programs in 2019⁵

Connecticut



For detailed information on indicator definitions, data sources, and methodology, please see Appendix III.

- 1. McCoy-Roth, M., Mackintosh, B.B., & Murphey, D. (2012). When the bough breaks: The effects of homelessness on young children. Early Childhood Highlights, p. 3. https://www.childtrends.org/wp-content/uploads/2012/02/2012-08EffectHomelessnessChildren.pdf
- 2. U.S. Census Bureau, Population Division. (June 2020). SC-EST2019-AGESEX-CIV: Annual Estimates of the Civilian Population by Single Year of Age and Sex for the United States and States: April 1, 2010 to July 1, 2019. https://www.census.gov/data/tables/time-series/demo/popest/2010s-state-detail.html
- Calculations by authors using methodology established by Bassuk, et al. (2014) and 2019 data from U.S. Department of Education and U.S. Department of Housing and Urban Development.
- 4. Data from the Annie E. Casey Foundation KIDS COUNT data center.
- 5. Data from U.S. Department of Education. (2020). Consolidated State Performance Reports, Part I and U.S. Department of Health and Human Services, Administration for Children and Families. Retrieved July 23 2020. Program Information Reports. Data on children under 6 experiencing homelessness served through Federally-funded child care & home visiting programs collected for the first time in 2017. Percentages in the pie chart may not sum to 100 because of rounding.



Early Childhood Homelessness

Children under age 6

Total population²

65,825

Estimated number experiencing homelessness³

3,435

1 in 19 children



Related Factors

Families experiencing homelessness, whether chronic or episodic, often face other barriers to affordable housing. By understanding these related challenges, states can create sustainable and proactive policy solutions that better address homelessness in their communities.



33% of families with children under 18 have a high housing cost burden4



9% of children under age six had no resident parent in the U.S. labor force4

Early Childhood Education

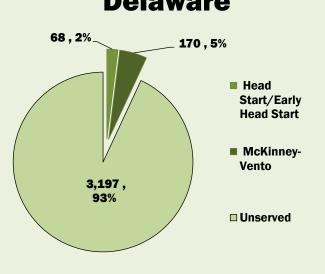
for Children Experiencing Homelessness

Children under age 6

experiencing homelessness

7% ser<u>ved</u> by Head Start/Early Head Start or McKinney-Vento funded ECE programs in 20195

Delaware



- 1. McCoy-Roth, M., Mackintosh, B.B., & Murphey, D. (2012). When the bough breaks: The effects of homelessness on young children. Early Childhood Highlights, p. 3. https://www.childtrends.org/wp-content/ uploads/2012/02/2012-08EffectHomelessnessChildren.pdf
- 2. U.S. Census Bureau, Population Division. (June 2020). SC-EST2019-AGESEX-CIV: Annual Estimates of the Civilian Population by Single Year of Age and Sex for the United States and States: April 1, 2010 to July 1, 2019. https://www.census.gov/data/tables/time-series/demo/ popest/2010s-state-detail.html
- 3. Calculations by authors using methodology established by Bassuk, et al. (2014) and 2019 data from U.S. Department of Education and U.S. Department of Housing and Urban Development.
- 4. Data from the Annie E. Casey Foundation KIDS COUNT data center.
- 5. Data from U.S. Department of Education. (2020). Consolidated State Performance Reports, Part I and U.S. Department of Health and Human Services, Administration for Children and Families. Retrieved July 23 2020. Program Information Reports. Data on children under 6 experiencing homelessness served through Federally-funded child care & home visiting programs collected for the first time in 2017. Percentages in the pie chart may not sum to 100 because of rounding.



Early Childhood Homelessness

Children under age 6

Total population²

53,330

Estimated number experiencing homelessness³

5,337

or

1 in 10 children



Early Childhood Education

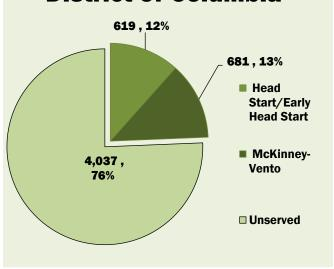
for Children Experiencing Homelessness

Children under age 6

experiencing homelessness

24% <u>served</u> by Head Start/Early Head Start or McKinney-Vento funded ECE programs in 2019⁵

District of Columbia



For detailed information on indicator definitions, data sources, and methodology, please see Appendix III.

Notes

- 1. McCoy-Roth, M., Mackintosh, B.B., & Murphey, D. (2012). When the bough breaks: The effects of homelessness on young children. Early Childhood Highlights, p. 3. https://www.childtrends.org/wp-content/uploads/2012/02/2012-08EffectHomelessnessChildren.pdf
- 2. U.S. Census Bureau, Population Division. (June 2020). SC-EST2019-AGESEX-CIV: Annual Estimates of the Civilian Population by Single Year of Age and Sex for the United States and States: April 1, 2010 to July 1, 2019. https://www.census.gov/data/tables/time-series/demo/popest/2010s-state-detail.html
- Calculations by authors using methodology established by Bassuk, et al. (2014) and 2019 data from U.S. Department of Education and U.S. Department of Housing and Urban Development.
- 4. Data from the Annie E. Casey Foundation KIDS COUNT data center.
- 5. Data from U.S. Department of Education. (2020). Consolidated State Performance Reports, Part I and U.S. Department of Health and Human Services, Administration for Children and Families. Retrieved July 23 2020. Program Information Reports. Data on children under 6 experiencing homelessness served through Federally-funded child care & home visiting programs collected for the first time in 2017. Percentages in the pie chart may not sum to 100 because of rounding.

Related Factors

Families experiencing homelessness, whether chronic or episodic, often face other barriers to affordable housing. By understanding these related challenges, states can create sustainable and proactive policy solutions that better address homelessness in their communities.



37% of families with children under 18 have a high housing cost burden⁴



S of children under age six had no resident parent in the U.S. labor force⁴



Early Childhood Homelessness

Children under age 6

Total population²

1,373,213

Estimated number experiencing homelessness³

85,985

or

1 in 16 children

ŤŤŤŤŤŤŤŤŤŤ ŤŤŤŤŤŤ

Related Factors

Families experiencing homelessness, whether chronic or episodic, often face other barriers to affordable housing. By understanding these related challenges, states can create sustainable and proactive policy solutions that better address homelessness in their communities.



37% of families with children under 18 have a high housing cost burden⁴



9% of children under age six had no resident parent in the U.S. labor force⁴

Early Childhood Education

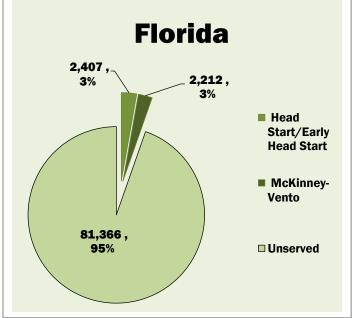
(2018-19)

for Children Experiencing Homelessness

Children under age 6 experiencing homelessness

10/

5% <u>served</u> by Head Start/Early Head Start or McKinney-Vento funded ECE programs in 2019⁵



For detailed information on indicator definitions, data sources, and methodology, please see Appendix III.

- McCoy-Roth, M., Mackintosh, B.B., & Murphey, D. (2012). When the bough breaks: The effects of homelessness on young children. Early Childhood Highlights, p. 3. https://www.childtrends.org/wp-content/uploads/2012/02/2012-08EffectHomelessnessChildren.pdf
- 2. U.S. Census Bureau, Population Division. (June 2020). SC-EST2019-AGESEX-CIV: Annual Estimates of the Civilian Population by Single Year of Age and Sex for the United States and States: April 1, 2010 to July 1, 2019. https://www.census.gov/data/tables/time-series/demo/popest/2010s-state-detail.html
- Calculations by authors using methodology established by Bassuk, et al. (2014) and 2019 data from U.S. Department of Education and U.S. Department of Housing and Urban Development.
- 4. Data from the Annie E. Casey Foundation KIDS COUNT data center.
- 5. Data from U.S. Department of Education. (2020). Consolidated State Performance Reports, Part I and U.S. Department of Health and Human Services, Administration for Children and Families. Retrieved July 23 2020. Program Information Reports. Data on children under 6 experiencing homelessness served through Federally-funded child care & home visiting programs collected for the first time in 2017. Percentages in the pie chart may not sum to 100 because of rounding.



Early Childhood Homelessness

Children under age 6

Total population²

791,581

Estimated number experiencing homelessness³

36,796

or

1 in 22 children



Related Factors

Families experiencing homelessness, whether chronic or episodic, often face other barriers to affordable housing. By understanding these related challenges, states can create sustainable and proactive policy solutions that better address homelessness in their communities.



30% of families with children under 18 have a high housing cost burden⁴



8% of children under age six had no resident parent in the U.S. labor force⁴

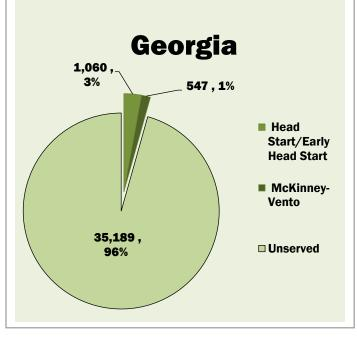
Early Childhood Education

for Children Experiencing Homelessness

Children under age 6

experiencing homelessness

4% served by Head Start/Early Head Start or McKinney-Vento funded ECE programs in 2019⁵



For detailed information on indicator definitions, data sources, and methodology, please see Appendix III.

- 1. McCoy-Roth, M., Mackintosh, B.B., & Murphey, D. (2012). When the bough breaks: The effects of homelessness on young children. Early Childhood Highlights, p. 3. https://www.childtrends.org/wp-content/uploads/2012/02/2012-08EffectHomelessnessChildren.pdf
- 2. U.S. Census Bureau, Population Division. (June 2020). SC-EST2019-AGESEX-CIV: Annual Estimates of the Civilian Population by Single Year of Age and Sex for the United States and States: April 1, 2010 to July 1, 2019. https://www.census.gov/data/tables/time-series/demo/popest/2010s-state-detail.html
- Calculations by authors using methodology established by Bassuk, et al. (2014) and 2019 data from U.S. Department of Education and U.S. Department of Housing and Urban Development.
- 4. Data from the Annie E. Casey Foundation KIDS COUNT data center.
- 5. Data from U.S. Department of Education. (2020). Consolidated State Performance Reports, Part I and U.S. Department of Health and Human Services, Administration for Children and Families. Retrieved July 23 2020. Program Information Reports. Data on children under 6 experiencing homelessness served through Federally-funded child care & home visiting programs collected for the first time in 2017. Percentages in the pie chart may not sum to 100 because of rounding.



Early Childhood Homelessness

Children under age 6

Total population²

102,773

Estimated number experiencing homelessness³

3,429

or

1 in 30 children



Related Factors

Families experiencing homelessness, whether chronic or episodic, often face other barriers to affordable housing. By understanding these related challenges, states can create sustainable and proactive policy solutions that better address homelessness in their communities.



35% of families with children under 18 have a high housing cost burden⁴



10% of children under age six had no resident parent in the U.S. labor force⁴

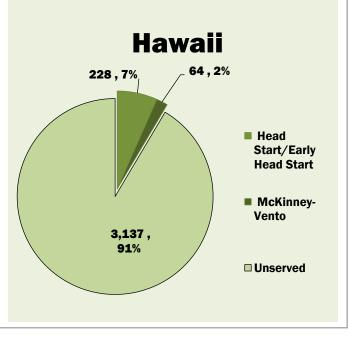
Early Childhood Education

for Children Experiencing Homelessness



experiencing homelessness

9% served by Head Start/Early Head Start or McKinney-Vento funded ECE programs in 2019⁵



For detailed information on indicator definitions, data sources, and methodology, please see Appendix III.

- 1. McCoy-Roth, M., Mackintosh, B.B., & Murphey, D. (2012). When the bough breaks: The effects of homelessness on young children. Early Childhood Highlights, p. 3. https://www.childtrends.org/wp-content/uploads/2012/02/2012-08EffectHomelessnessChildren.pdf
- 2. U.S. Census Bureau, Population Division. (June 2020). SC-EST2019-AGESEX-CIV: Annual Estimates of the Civilian Population by Single Year of Age and Sex for the United States and States: April 1, 2010 to July 1, 2019. https://www.census.gov/data/tables/time-series/demo/popest/2010s-state-detail.html
- Calculations by authors using methodology established by Bassuk, et al. (2014) and 2019 data from U.S. Department of Education and U.S. Department of Housing and Urban Development.
- 4. Data from the Annie E. Casey Foundation KIDS COUNT data center.
- 5. Data from U.S. Department of Education. (2020). Consolidated State Performance Reports, Part I and U.S. Department of Health and Human Services, Administration for Children and Families. Retrieved July 23 2020. Program Information Reports. Data on children under 6 experiencing homelessness served through Federally-funded child care & home visiting programs collected for the first time in 2017. Percentages in the pie chart may not sum to 100 because of rounding.



Early Childhood Homelessness

Children under age 6

Total population²

140,265

Estimated number experiencing homelessness³

7,471

۸r

1 in 19 children



Related Factors

Families experiencing homelessness, whether chronic or episodic, often face other barriers to affordable housing. By understanding these related challenges, states can create sustainable and proactive policy solutions that better address homelessness in their communities.



24% of families with children under 18 have a high housing cost burden⁴



4% of children under age six had no resident parent in the U.S. labor force⁴

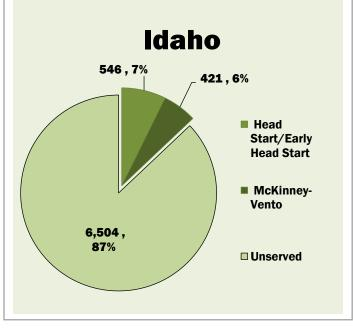
Early Childhood Education

for Children Experiencing Homelessness

Children under age 6

experiencing homelessness

13% served by Head Start/Early Head Start or McKinney-Vento funded ECE programs in 2019⁵



For detailed information on indicator definitions, data sources, and methodology, please see Appendix III.

- McCoy-Roth, M., Mackintosh, B.B., & Murphey, D. (2012). When the bough breaks: The effects of homelessness on young children. Early Childhood Highlights, p. 3. https://www.childtrends.org/wp-content/uploads/2012/02/2012-08EffectHomelessnessChildren.pdf
- 2. U.S. Census Bureau, Population Division. (June 2020). SC-EST2019-AGESEX-CIV: Annual Estimates of the Civilian Population by Single Year of Age and Sex for the United States and States: April 1, 2010 to July 1, 2019. https://www.census.gov/data/tables/time-series/demo/popest/2010s-state-detail.html
- Calculations by authors using methodology established by Bassuk, et al. (2014) and 2019 data from U.S. Department of Education and U.S. Department of Housing and Urban Development.
- 4. Data from the Annie E. Casey Foundation KIDS COUNT data center.
- 5. Data from U.S. Department of Education. (2020). Consolidated State Performance Reports, Part I and U.S. Department of Health and Human Services, Administration for Children and Families. Retrieved July 23 2020. Program Information Reports. Data on children under 6 experiencing homelessness served through Federally-funded child care & home visiting programs collected for the first time in 2017. Percentages in the pie chart may not sum to 100 because of rounding.



Early Childhood Homelessness

Children under age 6

Total population²

899,185

Estimated number experiencing homelessness³

51,329

1 in 18 children



Related Factors

Families experiencing homelessness, whether chronic or episodic, often face other barriers to affordable housing. By understanding these related challenges, states can create sustainable and proactive policy solutions that better address homelessness in their communities.



29% of families with children under 18 have a high housing cost burden4



6% of children under age six had no resident parent in the U.S. labor force4

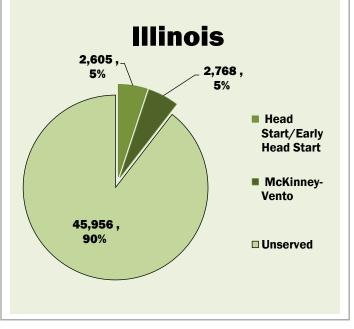
Early Childhood Education

for Children Experiencing Homelessness

Children under age 6

experiencing homelessness

10% served by Head Start/Early Head Start or McKinney-Vento funded ECE programs in 20195



- 1. McCoy-Roth, M., Mackintosh, B.B., & Murphey, D. (2012). When the bough breaks: The effects of homelessness on young children. Early Childhood Highlights, p. 3. https://www.childtrends.org/wp-content/ uploads/2012/02/2012-08EffectHomelessnessChildren.pdf
- 2. U.S. Census Bureau, Population Division. (June 2020). SC-EST2019-AGESEX-CIV: Annual Estimates of the Civilian Population by Single Year of Age and Sex for the United States and States: April 1, 2010 to July 1, 2019. https://www.census.gov/data/tables/time-series/demo/ popest/2010s-state-detail.html
- 3. Calculations by authors using methodology established by Bassuk, et al. (2014) and 2019 data from U.S. Department of Education and U.S. Department of Housing and Urban Development.
- 4. Data from the Annie E. Casey Foundation KIDS COUNT data center.
- 5. Data from U.S. Department of Education. (2020). Consolidated State Performance Reports, Part I and U.S. Department of Health and Human Services, Administration for Children and Families. Retrieved July 23 2020. Program Information Reports. Data on children under 6 experiencing homelessness served through Federally-funded child care & home visiting programs collected for the first time in 2017. Percentages in the pie chart may not sum to 100 because of rounding.



Early Childhood Homelessness

Children under age 6

Total population²

504,458

Estimated number experiencing homelessness³

17,429

1 in 29 children



Related Factors

Families experiencing homelessness, whether chronic or episodic, often face other barriers to affordable housing. By understanding these related challenges, states can create sustainable and proactive policy solutions that better address homelessness in their communities.




22% of families with children under 18 have a high housing cost burden4



7% of children under age six had no resident parent in the U.S. labor force4

Early Childhood Education

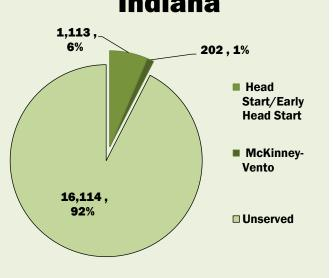
for Children Experiencing Homelessness



experiencing homelessness

8% served by Head Start/Early Head Start or McKinney-Vento funded ECE programs in 20195





- 1. McCoy-Roth, M., Mackintosh, B.B., & Murphey, D. (2012). When the bough breaks: The effects of homelessness on young children. Early Childhood Highlights, p. 3. https://www.childtrends.org/wp-content/ uploads/2012/02/2012-08EffectHomelessnessChildren.pdf
- 2. U.S. Census Bureau, Population Division. (June 2020). SC-EST2019-AGESEX-CIV: Annual Estimates of the Civilian Population by Single Year of Age and Sex for the United States and States: April 1, 2010 to July 1, 2019. https://www.census.gov/data/tables/time-series/demo/ popest/2010s-state-detail.html
- 3. Calculations by authors using methodology established by Bassuk, et al. (2014) and 2019 data from U.S. Department of Education and U.S. Department of Housing and Urban Development.
- 4. Data from the Annie E. Casey Foundation KIDS COUNT data center.
- 5. Data from U.S. Department of Education. (2020). Consolidated State Performance Reports, Part I and U.S. Department of Health and Human Services, Administration for Children and Families. Retrieved July 23 2020. Program Information Reports. Data on children under 6 experiencing homelessness served through Federally-funded child care & home visiting programs collected for the first time in 2017. Percentages in the pie chart may not sum to 100 because of rounding.



Early Childhood Homelessness

Children under age 6

Total population²

236,020

Estimated number experiencing homelessness³

6,918

1 in 34 children



Related Factors

Families experiencing homelessness, whether chronic or episodic, often face other barriers to affordable housing. By understanding these related challenges, states can create sustainable and proactive policy solutions that better address homelessness in their communities.



19% of families with children under 18 have a high housing cost burden4



5% of children under age six had no resident parent in the U.S. labor force4

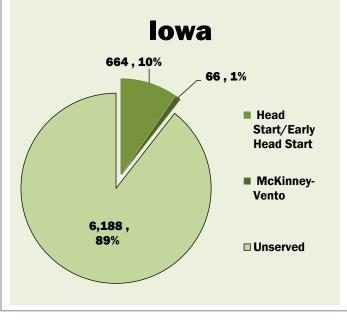
Early Childhood Education

for Children Experiencing Homelessness

Children under age 6

experiencing homelessness

11% served by Head Start/Early Head Start or McKinney-Vento funded ECE programs in 20195



- 1. McCoy-Roth, M., Mackintosh, B.B., & Murphey, D. (2012). When the bough breaks: The effects of homelessness on young children. Early Childhood Highlights, p. 3. https://www.childtrends.org/wp-content/ uploads/2012/02/2012-08EffectHomelessnessChildren.pdf
- 2. U.S. Census Bureau, Population Division. (June 2020). SC-EST2019-AGESEX-CIV: Annual Estimates of the Civilian Population by Single Year of Age and Sex for the United States and States: April 1, 2010 to July 1, 2019. https://www.census.gov/data/tables/time-series/demo/ popest/2010s-state-detail.html
- 3. Calculations by authors using methodology established by Bassuk, et al. (2014) and 2019 data from U.S. Department of Education and U.S. Department of Housing and Urban Development.
- 4. Data from the Annie E. Casey Foundation KIDS COUNT data center.
- 5. Data from U.S. Department of Education. (2020). Consolidated State Performance Reports, Part I and U.S. Department of Health and Human Services, Administration for Children and Families. Retrieved July 23 2020. Program Information Reports. Data on children under 6 experiencing homelessness served through Federally-funded child care & home visiting programs collected for the first time in 2017. Percentages in the pie chart may not sum to 100 because of rounding.



Early Childhood Homelessness

Children under age 6

Total population²

224,162

Estimated number experiencing homelessness³

7,826

1 in 29 children



Related Factors

Families experiencing homelessness, whether chronic or episodic, often face other barriers to affordable housing. By understanding these related challenges, states can create sustainable and proactive policy solutions that better address homelessness in their communities.



22% of families with children under 18 have a high housing cost burden4



6% of children under age six had no resident parent in the U.S. labor force4

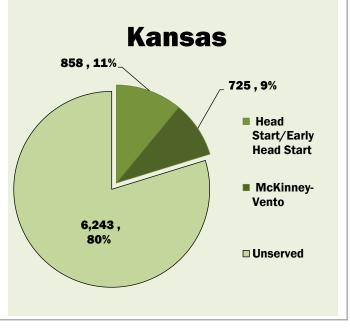
Early Childhood Education

for Children Experiencing Homelessness

Children under age 6

experiencing homelessness

20% served by Head Start/Early Head Start or McKinney-Vento funded ECE programs in 20195



- 1. McCoy-Roth, M., Mackintosh, B.B., & Murphey, D. (2012). When the bough breaks: The effects of homelessness on young children. Early Childhood Highlights, p. 3. https://www.childtrends.org/wp-content/ uploads/2012/02/2012-08EffectHomelessnessChildren.pdf
- 2. U.S. Census Bureau, Population Division. (June 2020). SC-EST2019-AGESEX-CIV: Annual Estimates of the Civilian Population by Single Year of Age and Sex for the United States and States: April 1, 2010 to July 1, 2019. https://www.census.gov/data/tables/time-series/demo/ popest/2010s-state-detail.html
- 3. Calculations by authors using methodology established by Bassuk, et al. (2014) and 2019 data from U.S. Department of Education and U.S. Department of Housing and Urban Development.
- 4. Data from the Annie E. Casey Foundation KIDS COUNT data center.
- 5. Data from U.S. Department of Education. (2020). Consolidated State Performance Reports, Part I and U.S. Department of Health and Human Services, Administration for Children and Families. Retrieved July 23 2020. Program Information Reports. Data on children under 6 experiencing homelessness served through Federally-funded child care & home visiting programs collected for the first time in 2017. Percentages in the pie chart may not sum to 100 because of rounding.



Early Childhood Homelessness

Children under age 6

Total population²

328,266

Estimated number experiencing homelessness³

22,424

or

1 in 15 children



Related Factors

Families experiencing homelessness, whether chronic or episodic, often face other barriers to affordable housing. By understanding these related challenges, states can create sustainable and proactive policy solutions that better address homelessness in their communities.



25% of families with children under 18 have a high housing cost burden⁴



11% of children under age six had no resident parent in the U.S. labor force⁴

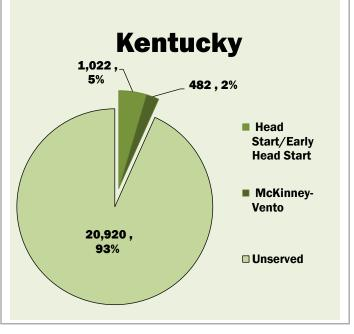
Early Childhood Education

for Children Experiencing Homelessness

Children under age 6

experiencing homelessness

7% served by Head Start/Early Head Start or McKinney-Vento funded ECE programs in 2019⁵



For detailed information on indicator definitions, data sources, and methodology, please see Appendix III.

- 1. McCoy-Roth, M., Mackintosh, B.B., & Murphey, D. (2012). When the bough breaks: The effects of homelessness on young children. Early Childhood Highlights, p. 3. https://www.childtrends.org/wp-content/uploads/2012/02/2012-08EffectHomelessnessChildren.pdf
- 2. U.S. Census Bureau, Population Division. (June 2020). SC-EST2019-AGESEX-CIV: Annual Estimates of the Civilian Population by Single Year of Age and Sex for the United States and States: April 1, 2010 to July 1, 2019. https://www.census.gov/data/tables/time-series/demo/popest/2010s-state-detail.html
- Calculations by authors using methodology established by Bassuk, et al. (2014) and 2019 data from U.S. Department of Education and U.S. Department of Housing and Urban Development.
- 4. Data from the Annie E. Casey Foundation KIDS COUNT data center.
- 5. Data from U.S. Department of Education. (2020). Consolidated State Performance Reports, Part I and U.S. Department of Health and Human Services, Administration for Children and Families. Retrieved July 23 2020. Program Information Reports. Data on children under 6 experiencing homelessness served through Federally-funded child care & home visiting programs collected for the first time in 2017. Percentages in the pie chart may not sum to 100 because of rounding.



Early Childhood Homelessness

Children under age 6

Total population²

363,049

Estimated number experiencing homelessness³

15,825

or

1 in 23 children



Related Factors

Families experiencing homelessness, whether chronic or episodic, often face other barriers to affordable housing. By understanding these related challenges, states can create sustainable and proactive policy solutions that better address homelessness in their communities.



31% of families with children under 18 have a high housing cost burden⁴



13% of children under age six had no resident parent in the U.S. labor force⁴

Early Childhood Education

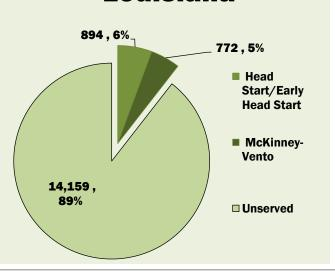
for Children Experiencing Homelessness

Children under age 6

experiencing homelessness

11% <u>served</u> by Head Start/Early Head Start or McKinney-Vento funded ECE programs in 2019⁵

Louisiana



For detailed information on indicator definitions, data sources, and methodology, please see Appendix III.

- McCoy-Roth, M., Mackintosh, B.B., & Murphey, D. (2012). When the bough breaks: The effects of homelessness on young children. Early Childhood Highlights, p. 3. https://www.childtrends.org/wp-content/uploads/2012/02/2012-08EffectHomelessnessChildren.pdf
- 2. U.S. Census Bureau, Population Division. (June 2020). SC-EST2019-AGESEX-CIV: Annual Estimates of the Civilian Population by Single Year of Age and Sex for the United States and States: April 1, 2010 to July 1, 2019. https://www.census.gov/data/tables/time-series/demo/popest/2010s-state-detail.html
- Calculations by authors using methodology established by Bassuk, et al. (2014) and 2019 data from U.S. Department of Education and U.S. Department of Housing and Urban Development.
- 4. Data from the Annie E. Casey Foundation KIDS COUNT data center.
- 5. Data from U.S. Department of Education. (2020). Consolidated State Performance Reports, Part I and U.S. Department of Health and Human Services, Administration for Children and Families. Retrieved July 23 2020. Program Information Reports. Data on children under 6 experiencing homelessness served through Federally-funded child care & home visiting programs collected for the first time in 2017. Percentages in the pie chart may not sum to 100 because of rounding.



Early Childhood Homelessness

Children under age 6


Total population²

76,842

Estimated number experiencing homelessness³

2,430

1 in 32 children



Related Factors

Families experiencing homelessness, whether chronic or episodic, often face other barriers to affordable housing. By understanding these related challenges, states can create sustainable and proactive policy solutions that better address homelessness in their communities.



22% of families with children under 18 have a high housing cost burden4



7% of children under age six had no resident parent in the U.S. labor force4

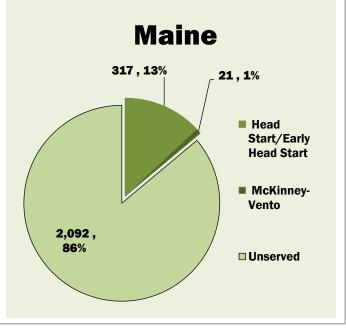
Early Childhood Education

for Children Experiencing Homelessness

Children under age 6

experiencing homelessness

14% served by Head Start/Early Head Start or McKinney-Vento funded ECE programs in 20195



- 1. McCoy-Roth, M., Mackintosh, B.B., & Murphey, D. (2012). When the bough breaks: The effects of homelessness on young children. Early Childhood Highlights, p. 3. https://www.childtrends.org/wp-content/ uploads/2012/02/2012-08EffectHomelessnessChildren.pdf
- 2. U.S. Census Bureau, Population Division. (June 2020). SC-EST2019-AGESEX-CIV: Annual Estimates of the Civilian Population by Single Year of Age and Sex for the United States and States: April 1, 2010 to July 1, 2019. https://www.census.gov/data/tables/time-series/demo/ popest/2010s-state-detail.html
- 3. Calculations by authors using methodology established by Bassuk, et al. (2014) and 2019 data from U.S. Department of Education and U.S. Department of Housing and Urban Development.
- 4. Data from the Annie E. Casey Foundation KIDS COUNT data center.
- 5. Data from U.S. Department of Education. (2020). Consolidated State Performance Reports, Part I and U.S. Department of Health and Human Services, Administration for Children and Families. Retrieved July 23 2020. Program Information Reports. Data on children under 6 experiencing homelessness served through Federally-funded child care & home visiting programs collected for the first time in 2017. Percentages in the pie chart may not sum to 100 because of rounding.



Early Childhood Homelessness

Children under age 6

Total population²

435,183

Estimated number experiencing homelessness³

14,862

٥r

1 in 29 children



Related Factors

Families experiencing homelessness, whether chronic or episodic, often face other barriers to affordable housing. By understanding these related challenges, states can create sustainable and proactive policy solutions that better address homelessness in their communities.



31% of families with children under 18 have a high housing cost burden⁴



7% of children under age six had no resident parent in the U.S. labor force⁴

Early Childhood Education

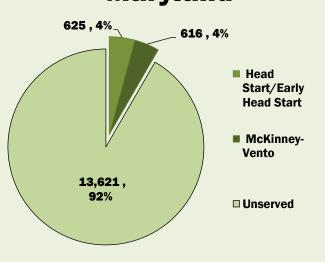
for Children Experiencing Homelessness

Children under age 6

experiencing homelessness

8% served by Head Start/Early Head Start or McKinney-Vento funded ECE programs in 2019⁵

Maryland



For detailed information on indicator definitions, data sources, and methodology, please see Appendix III.

- McCoy-Roth, M., Mackintosh, B.B., & Murphey, D. (2012). When the bough breaks: The effects of homelessness on young children. Early Childhood Highlights, p. 3. https://www.childtrends.org/wp-content/uploads/2012/02/2012-08EffectHomelessnessChildren.pdf
- 2. U.S. Census Bureau, Population Division. (June 2020). SC-EST2019-AGESEX-CIV: Annual Estimates of the Civilian Population by Single Year of Age and Sex for the United States and States: April 1, 2010 to July 1, 2019. https://www.census.gov/data/tables/time-series/demo/popest/2010s-state-detail.html
- Calculations by authors using methodology established by Bassuk, et al. (2014) and 2019 data from U.S. Department of Education and U.S. Department of Housing and Urban Development.
- 4. Data from the Annie E. Casey Foundation KIDS COUNT data center.
- 5. Data from U.S. Department of Education. (2020). Consolidated State Performance Reports, Part I and U.S. Department of Health and Human Services, Administration for Children and Families. Retrieved July 23 2020. Program Information Reports. Data on children under 6 experiencing homelessness served through Federally-funded child care & home visiting programs collected for the first time in 2017. Percentages in the pie chart may not sum to 100 because of rounding.



Early Childhood Homelessness

Children under age 6

Total population²

430,159

Estimated number experiencing homelessness³

23,233

1 in 19 children



Related Factors

Families experiencing homelessness, whether chronic or episodic, often face other barriers to affordable housing. By understanding these related challenges, states can create sustainable and proactive policy solutions that better address homelessness in their communities.



31% of families with children under 18 have a high housing cost burden4



6% of children under age six had no resident parent in the U.S. labor force4

Early Childhood Education

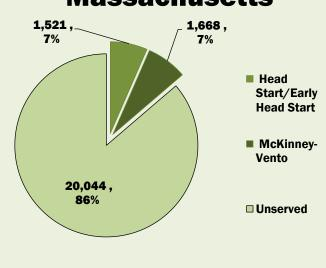
for Children Experiencing Homelessness

Children under age 6

experiencing homelessness

14% served by Head Start/Early Head Start or McKinney-Vento funded ECE programs in 20195

Massachusetts



- 1. McCoy-Roth, M., Mackintosh, B.B., & Murphey, D. (2012). When the bough breaks: The effects of homelessness on young children. Early Childhood Highlights, p. 3. https://www.childtrends.org/wp-content/ uploads/2012/02/2012-08EffectHomelessnessChildren.pdf
- 2. U.S. Census Bureau, Population Division. (June 2020). SC-EST2019-AGESEX-CIV: Annual Estimates of the Civilian Population by Single Year of Age and Sex for the United States and States: April 1, 2010 to July 1, 2019. https://www.census.gov/data/tables/time-series/demo/ popest/2010s-state-detail.html
- 3. Calculations by authors using methodology established by Bassuk, et al. (2014) and 2019 data from U.S. Department of Education and U.S. Department of Housing and Urban Development.
- 4. Data from the Annie E. Casey Foundation KIDS COUNT data center.
- 5. Data from U.S. Department of Education. (2020). Consolidated State Performance Reports, Part I and U.S. Department of Health and Human Services, Administration for Children and Families. Retrieved July 23 2020. Program Information Reports. Data on children under 6 experiencing homelessness served through Federally-funded child care & home visiting programs collected for the first time in 2017. Percentages in the pie chart may not sum to 100 because of rounding.



Early Childhood Homelessness

Children under age 6

Total population²

683,798

Estimated number experiencing homelessness³

32,743

or

1 in 21 children



Related Factors

Families experiencing homelessness, whether chronic or episodic, often face other barriers to affordable housing. By understanding these related challenges, states can create sustainable and proactive policy solutions that better address homelessness in their communities.



25% of families with children under 18 have a high housing cost burden⁴



8% of children under age six had no resident parent in the U.S. labor force⁴

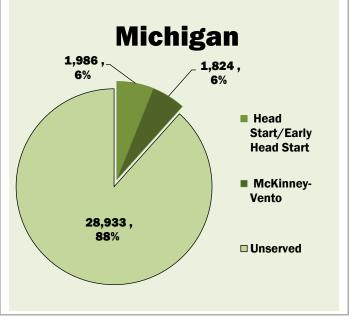
Early Childhood Education

for Children Experiencing Homelessness

Children under age 6

experiencing homelessness

12% <u>served</u> by Head Start/Early Head Start or McKinney-Vento funded ECE programs in 2019⁵



For detailed information on indicator definitions, data sources, and methodology, please see Appendix III.

- 1. McCoy-Roth, M., Mackintosh, B.B., & Murphey, D. (2012). When the bough breaks: The effects of homelessness on young children. Early Childhood Highlights, p. 3. https://www.childtrends.org/wp-content/uploads/2012/02/2012-08EffectHomelessnessChildren.pdf
- 2. U.S. Census Bureau, Population Division. (June 2020). SC-EST2019-AGESEX-CIV: Annual Estimates of the Civilian Population by Single Year of Age and Sex for the United States and States: April 1, 2010 to July 1, 2019. https://www.census.gov/data/tables/time-series/demo/popest/2010s-state-detail.html
- Calculations by authors using methodology established by Bassuk, et al. (2014) and 2019 data from U.S. Department of Education and U.S. Department of Housing and Urban Development.
- 4. Data from the Annie E. Casey Foundation KIDS COUNT data center.
- 5. Data from U.S. Department of Education. (2020). Consolidated State Performance Reports, Part I and U.S. Department of Health and Human Services, Administration for Children and Families. Retrieved July 23 2020. Program Information Reports. Data on children under 6 experiencing homelessness served through Federally-funded child care & home visiting programs collected for the first time in 2017. Percentages in the pie chart may not sum to 100 because of rounding.



Early Childhood Homelessness

Children under age 6

Total population²

424,820

Estimated number experiencing homelessness³

15,946

or

1 in 27 children



Related Factors

Families experiencing homelessness, whether chronic or episodic, often face other barriers to affordable housing. By understanding these related challenges, states can create sustainable and proactive policy solutions that better address homelessness in their communities.



21% of families with children under 18 have a high housing cost burden⁴



4% of children under age six had no resident parent in the U.S. labor force⁴

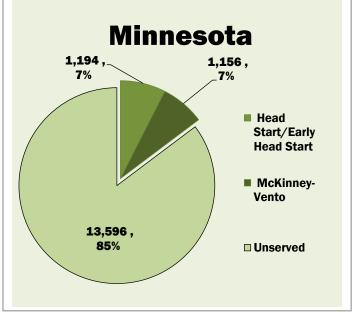
Early Childhood Education

for Children Experiencing Homelessness

Children under age 6

experiencing homelessness

15% <u>served</u> by Head Start/Early Head Start or McKinney-Vento funded ECE programs in 2019⁵



For detailed information on indicator definitions, data sources, and methodology, please see Appendix III.

- McCoy-Roth, M., Mackintosh, B.B., & Murphey, D. (2012). When the bough breaks: The effects of homelessness on young children. Early Childhood Highlights, p. 3. https://www.childtrends.org/wp-content/uploads/2012/02/2012-08EffectHomelessnessChildren.pdf
- 2. U.S. Census Bureau, Population Division. (June 2020). SC-EST2019-AGESEX-CIV: Annual Estimates of the Civilian Population by Single Year of Age and Sex for the United States and States: April 1, 2010 to July 1, 2019. https://www.census.gov/data/tables/time-series/demo/popest/2010s-state-detail.html
- Calculations by authors using methodology established by Bassuk, et al. (2014) and 2019 data from U.S. Department of Education and U.S. Department of Housing and Urban Development.
- 4. Data from the Annie E. Casey Foundation KIDS COUNT data center.
- 5. Data from U.S. Department of Education. (2020). Consolidated State Performance Reports, Part I and U.S. Department of Health and Human Services, Administration for Children and Families. Retrieved July 23 2020. Program Information Reports. Data on children under 6 experiencing homelessness served through Federally-funded child care & home visiting programs collected for the first time in 2017. Percentages in the pie chart may not sum to 100 because of rounding.



Early Childhood Homelessness

Children under age 6

Total population²

220,890

Estimated number experiencing homelessness³

6,709

or

1 in 33 children



Related Factors

Families experiencing homelessness, whether chronic or episodic, often face other barriers to affordable housing. By understanding these related challenges, states can create sustainable and proactive policy solutions that better address homelessness in their communities.



27% of families with children under 18 have a high housing cost burden⁴



11% of children under age six had no resident parent in the U.S. labor force⁴

Early Childhood Education

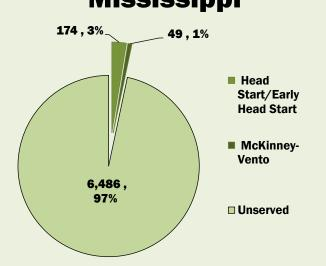
for Children Experiencing Homelessness

Children under age 6

experiencing homelessness

3% <u>served</u> by Head Start/Early Head Start or McKinney-Vento funded ECE programs in 2019⁵

Mississippi



For detailed information on indicator definitions, data sources, and methodology, please see Appendix III.

- McCoy-Roth, M., Mackintosh, B.B., & Murphey, D. (2012). When the bough breaks: The effects of homelessness on young children. Early Childhood Highlights, p. 3. https://www.childtrends.org/wp-content/uploads/2012/02/2012-08EffectHomelessnessChildren.pdf
- 2. U.S. Census Bureau, Population Division. (June 2020). SC-EST2019-AGESEX-CIV: Annual Estimates of the Civilian Population by Single Year of Age and Sex for the United States and States: April 1, 2010 to July 1, 2019. https://www.census.gov/data/tables/time-series/demo/popest/2010s-state-detail.html
- Calculations by authors using methodology established by Bassuk, et al. (2014) and 2019 data from U.S. Department of Education and U.S. Department of Housing and Urban Development.
- 4. Data from the Annie E. Casey Foundation KIDS COUNT data center.
- 5. Data from U.S. Department of Education. (2020). Consolidated State Performance Reports, Part I and U.S. Department of Health and Human Services, Administration for Children and Families. Retrieved July 23 2020. Program Information Reports. Data on children under 6 experiencing homelessness served through Federally-funded child care & home visiting programs collected for the first time in 2017. Percentages in the pie chart may not sum to 100 because of rounding.



Early Childhood Homelessness

Children under age 6

Total population²

444,058

Estimated number experiencing homelessness³

32,340

or

1 in 14 children



Related Factors

Families experiencing homelessness, whether chronic or episodic, often face other barriers to affordable housing. By understanding these related challenges, states can create sustainable and proactive policy solutions that better address homelessness in their communities.



23% of families with children under 18 have a high housing cost burden⁴



7% of children under age six had no resident parent in the U.S. labor force⁴

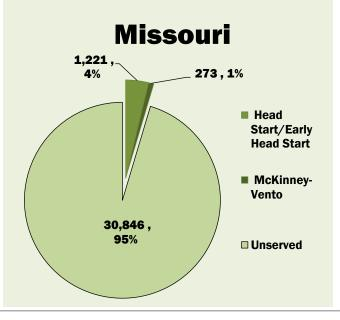
Early Childhood Education

for Children Experiencing Homelessness

Children under age 6

experiencing homelessness

5% <u>served</u> by Head Start/Early Head Start or McKinney-Vento funded ECE programs in 2019⁵



For detailed information on indicator definitions, data sources, and methodology, please see Appendix III.

- McCoy-Roth, M., Mackintosh, B.B., & Murphey, D. (2012). When the bough breaks: The effects of homelessness on young children. Early Childhood Highlights, p. 3. https://www.childtrends.org/wp-content/uploads/2012/02/2012-08EffectHomelessnessChildren.pdf
- 2. U.S. Census Bureau, Population Division. (June 2020). SC-EST2019-AGESEX-CIV: Annual Estimates of the Civilian Population by Single Year of Age and Sex for the United States and States: April 1, 2010 to July 1, 2019. https://www.census.gov/data/tables/time-series/demo/popest/2010s-state-detail.html
- Calculations by authors using methodology established by Bassuk, et al. (2014) and 2019 data from U.S. Department of Education and U.S. Department of Housing and Urban Development.
- 4. Data from the Annie E. Casey Foundation KIDS COUNT data center.
- 5. Data from U.S. Department of Education. (2020). Consolidated State Performance Reports, Part I and U.S. Department of Health and Human Services, Administration for Children and Families. Retrieved July 23 2020. Program Information Reports. Data on children under 6 experiencing homelessness served through Federally-funded child care & home visiting programs collected for the first time in 2017. Percentages in the pie chart may not sum to 100 because of rounding.



Early Childhood Homelessness

Children under age 6

Total population²

74,016

Estimated number experiencing homelessness³

4,032

or

1 in 18 children



Related Factors

Families experiencing homelessness, whether chronic or episodic, often face other barriers to affordable housing. By understanding these related challenges, states can create sustainable and proactive policy solutions that better address homelessness in their communities.



24% of families with children under 18 have a high housing cost burden⁴



6% of children under age six had no resident parent in the U.S. labor force⁴

Early Childhood Education

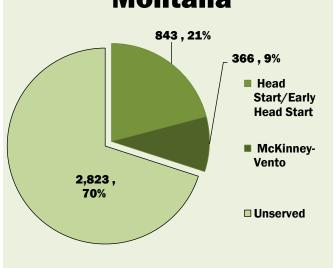
for Children Experiencing Homelessness

Children under age 6

experiencing homelessness

30% <u>served</u> by Head Start/Early Head Start or McKinney-Vento funded ECE programs in 2019⁵

Montana



For detailed information on indicator definitions, data sources, and methodology, please see Appendix III.

- McCoy-Roth, M., Mackintosh, B.B., & Murphey, D. (2012). When the bough breaks: The effects of homelessness on young children. Early Childhood Highlights, p. 3. https://www.childtrends.org/wp-content/uploads/2012/02/2012-08EffectHomelessnessChildren.pdf
- 2. U.S. Census Bureau, Population Division. (June 2020). SC-EST2019-AGESEX-CIV: Annual Estimates of the Civilian Population by Single Year of Age and Sex for the United States and States: April 1, 2010 to July 1, 2019. https://www.census.gov/data/tables/time-series/demo/popest/2010s-state-detail.html
- Calculations by authors using methodology established by Bassuk, et al. (2014) and 2019 data from U.S. Department of Education and U.S. Department of Housing and Urban Development.
- 4. Data from the Annie E. Casey Foundation KIDS COUNT data center.
- 5. Data from U.S. Department of Education. (2020). Consolidated State Performance Reports, Part I and U.S. Department of Health and Human Services, Administration for Children and Families. Retrieved July 23 2020. Program Information Reports. Data on children under 6 experiencing homelessness served through Federally-funded child care & home visiting programs collected for the first time in 2017. Percentages in the pie chart may not sum to 100 because of rounding.



Early Childhood Homelessness

Children under age 6

Total population²


157,754

Estimated number experiencing homelessness³

4,072

or

1 in 39 children



Related Factors

Families experiencing homelessness, whether chronic or episodic, often face other barriers to affordable housing. By understanding these related challenges, states can create sustainable and proactive policy solutions that better address homelessness in their communities.



21% of families with children under 18 have a high housing cost burden⁴



5% of children under age six had no resident parent in the U.S. labor force⁴

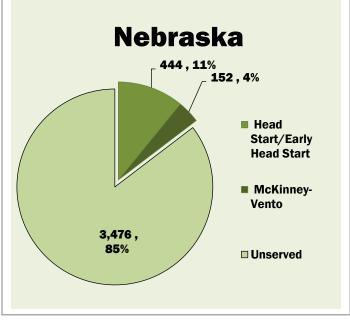
Early Childhood Education

for Children Experiencing Homelessness

Children under age 6

experiencing homelessness

15% <u>served</u> by Head Start/Early Head Start or McKinney-Vento funded ECE programs in 2019⁵



For detailed information on indicator definitions, data sources, and methodology, please see Appendix III.

- McCoy-Roth, M., Mackintosh, B.B., & Murphey, D. (2012). When the bough breaks: The effects of homelessness on young children. Early Childhood Highlights, p. 3. https://www.childtrends.org/wp-content/uploads/2012/02/2012-08EffectHomelessnessChildren.pdf
- 2. U.S. Census Bureau, Population Division. (June 2020). SC-EST2019-AGESEX-CIV: Annual Estimates of the Civilian Population by Single Year of Age and Sex for the United States and States: April 1, 2010 to July 1, 2019. https://www.census.gov/data/tables/time-series/demo/popest/2010s-state-detail.html
- Calculations by authors using methodology established by Bassuk, et al. (2014) and 2019 data from U.S. Department of Education and U.S. Department of Housing and Urban Development.
- 4. Data from the Annie E. Casey Foundation KIDS COUNT data center.
- 5. Data from U.S. Department of Education. (2020). Consolidated State Performance Reports, Part I and U.S. Department of Health and Human Services, Administration for Children and Families. Retrieved July 23 2020. Program Information Reports. Data on children under 6 experiencing homelessness served through Federally-funded child care & home visiting programs collected for the first time in 2017. Percentages in the pie chart may not sum to 100 because of rounding.



Early Childhood Homelessness

Children under age 6

Total population²

223,663

Estimated number experiencing homelessness³

17,531

1 in 13 children



Related Factors

Families experiencing homelessness, whether chronic or episodic, often face other barriers to affordable housing. By understanding these related challenges, states can create sustainable and proactive policy solutions that better address homelessness in their communities.



33% of families with children under 18 have a high housing cost burden4



8% of children under age six had no resident parent in the U.S. labor force4

Early Childhood Education

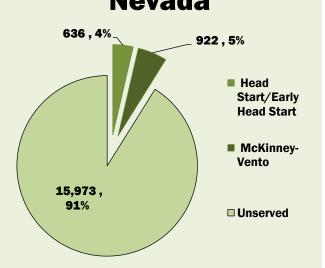
for Children Experiencing Homelessness

Children under age 6

experiencing homelessness

9% served by Head Start/Early Head Start or McKinney-Vento funded ECE programs in 20195

Nevada



- 1. McCoy-Roth, M., Mackintosh, B.B., & Murphey, D. (2012). When the bough breaks: The effects of homelessness on young children. Early Childhood Highlights, p. 3. https://www.childtrends.org/wp-content/ uploads/2012/02/2012-08EffectHomelessnessChildren.pdf
- 2. U.S. Census Bureau, Population Division. (June 2020). SC-EST2019-AGESEX-CIV: Annual Estimates of the Civilian Population by Single Year of Age and Sex for the United States and States: April 1, 2010 to July 1, 2019. https://www.census.gov/data/tables/time-series/demo/ popest/2010s-state-detail.html
- 3. Calculations by authors using methodology established by Bassuk, et al. (2014) and 2019 data from U.S. Department of Education and U.S. Department of Housing and Urban Development.
- 4. Data from the Annie E. Casey Foundation KIDS COUNT data center.
- 5. Data from U.S. Department of Education. (2020). Consolidated State Performance Reports, Part I and U.S. Department of Health and Human Services, Administration for Children and Families. Retrieved July 23 2020. Program Information Reports. Data on children under 6 experiencing homelessness served through Federally-funded child care & home visiting programs collected for the first time in 2017. Percentages in the pie chart may not sum to 100 because of rounding.



Early Childhood Homelessness

Children under age 6

Total population²

76,875

Estimated number experiencing homelessness³

3,812

or

1 in 20 children



Related Factors

Families experiencing homelessness, whether chronic or episodic, often face other barriers to affordable housing. By understanding these related challenges, states can create sustainable and proactive policy solutions that better address homelessness in their communities.



27% of families with children under 18 have a high housing cost burden⁴



7% of children under age six had no resident parent in the U.S. labor force⁴

Early Childhood Education

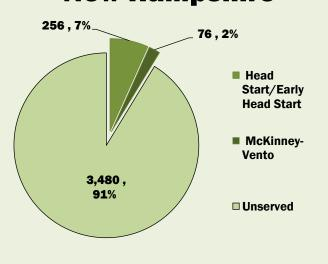
for Children Experiencing Homelessness

Children under age 6

experiencing homelessness

9% served by Head Start/Early Head Start or McKinney-Vento funded ECE programs in 20195

New Hampshire



For detailed information on indicator definitions, data sources, and methodology, please see Appendix III.

- 1. McCoy-Roth, M., Mackintosh, B.B., & Murphey, D. (2012). When the bough breaks: The effects of homelessness on young children. Early Childhood Highlights, p. 3. https://www.childtrends.org/wp-content/uploads/2012/02/2012-08EffectHomelessnessChildren.pdf
- 2. U.S. Census Bureau, Population Division. (June 2020). SC-EST2019-AGESEX-CIV: Annual Estimates of the Civilian Population by Single Year of Age and Sex for the United States and States: April 1, 2010 to July 1, 2019. https://www.census.gov/data/tables/time-series/demo/popest/2010s-state-detail.html
- Calculations by authors using methodology established by Bassuk, et al. (2014) and 2019 data from U.S. Department of Education and U.S. Department of Housing and Urban Development.
- 4. Data from the Annie E. Casey Foundation KIDS COUNT data center.
- 5. Data from U.S. Department of Education. (2020). Consolidated State Performance Reports, Part I and U.S. Department of Health and Human Services, Administration for Children and Families. Retrieved July 23 2020. Program Information Reports. Data on children under 6 experiencing homelessness served through Federally-funded child care & home visiting programs collected for the first time in 2017. Percentages in the pie chart may not sum to 100 because of rounding.



Early Childhood Homelessness

Children under age 6

Total population²

619,743

Estimated number experiencing homelessness³

12,942

or

1 in 48 children



Related Factors

Families experiencing homelessness, whether chronic or episodic, often face other barriers to affordable housing. By understanding these related challenges, states can create sustainable and proactive policy solutions that better address homelessness in their communities.



36% of families with children under 18 have a high housing cost burden⁴



7% of children under age six had no resident parent in the U.S. labor force⁴

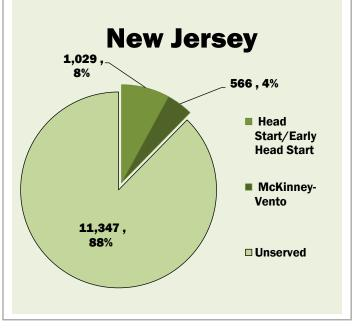
Early Childhood Education

for Children Experiencing Homelessness

Children under age 6

experiencing homelessness

12% <u>served</u> by Head Start/Early Head Start or McKinney-Vento funded ECE programs in 2019⁵



For detailed information on indicator definitions, data sources, and methodology, please see Appendix III.

- 1. McCoy-Roth, M., Mackintosh, B.B., & Murphey, D. (2012). When the bough breaks: The effects of homelessness on young children. Early Childhood Highlights, p. 3. https://www.childtrends.org/wp-content/uploads/2012/02/2012-08EffectHomelessnessChildren.pdf
- 2. U.S. Census Bureau, Population Division. (June 2020). SC-EST2019-AGESEX-CIV: Annual Estimates of the Civilian Population by Single Year of Age and Sex for the United States and States: April 1, 2010 to July 1, 2019. https://www.census.gov/data/tables/time-series/demo/popest/2010s-state-detail.html
- Calculations by authors using methodology established by Bassuk, et al. (2014) and 2019 data from U.S. Department of Education and U.S. Department of Housing and Urban Development.
- 4. Data from the Annie E. Casey Foundation KIDS COUNT data center.
- 5. Data from U.S. Department of Education. (2020). Consolidated State Performance Reports, Part I and U.S. Department of Health and Human Services, Administration for Children and Families. Retrieved July 23 2020. Program Information Reports. Data on children under 6 experiencing homelessness served through Federally-funded child care & home visiting programs collected for the first time in 2017. Percentages in the pie chart may not sum to 100 because of rounding.



Early Childhood Homelessness

Children under age 6

Total population²

146,923

Estimated number experiencing homelessness³

10,788

or

1 in 14 children



Related Factors

Families experiencing homelessness, whether chronic or episodic, often face other barriers to affordable housing. By understanding these related challenges, states can create sustainable and proactive policy solutions that better address homelessness in their communities.



26% of families with children under 18 have a high housing cost burden⁴



14% of children under age six had no resident parent in the U.S. labor force⁴

Early Childhood Education

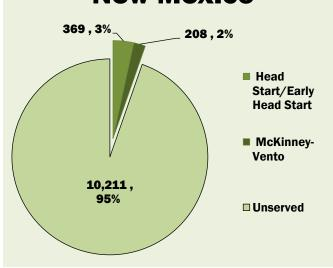
for Children Experiencing Homelessness

Children under age 6

experiencing homelessness

5% served by Head Start/Early Head Start or McKinney-Vento funded ECE programs in 2019⁵

New Mexico



For detailed information on indicator definitions, data sources, and methodology, please see Appendix III.

- 1. McCoy-Roth, M., Mackintosh, B.B., & Murphey, D. (2012). When the bough breaks: The effects of homelessness on young children. Early Childhood Highlights, p. 3. https://www.childtrends.org/wp-content/uploads/2012/02/2012-08EffectHomelessnessChildren.pdf
- 2. U.S. Census Bureau, Population Division. (June 2020). SC-EST2019-AGESEX-CIV: Annual Estimates of the Civilian Population by Single Year of Age and Sex for the United States and States: April 1, 2010 to July 1, 2019. https://www.census.gov/data/tables/time-series/demo/popest/2010s-state-detail.html
- Calculations by authors using methodology established by Bassuk, et al. (2014) and 2019 data from U.S. Department of Education and U.S. Department of Housing and Urban Development.
- 4. Data from the Annie E. Casey Foundation KIDS COUNT data center.
- 5. Data from U.S. Department of Education. (2020). Consolidated State Performance Reports, Part I and U.S. Department of Health and Human Services, Administration for Children and Families. Retrieved July 23 2020. Program Information Reports. Data on children under 6 experiencing homelessness served through Federally-funded child care & home visiting programs collected for the first time in 2017. Percentages in the pie chart may not sum to 100 because of rounding.



Early Childhood Homelessness

Children under age 6

Total population²

1,350,416

Estimated number experiencing homelessness³

136,550

or

1 in 10 children



Related Factors

Families experiencing homelessness, whether chronic or episodic, often face other barriers to affordable housing. By understanding these related challenges, states can create sustainable and proactive policy solutions that better address homelessness in their communities.



38% of families with children under 18 have a high housing cost burden⁴



9% of children under age six had no resident parent in the U.S. labor force⁴

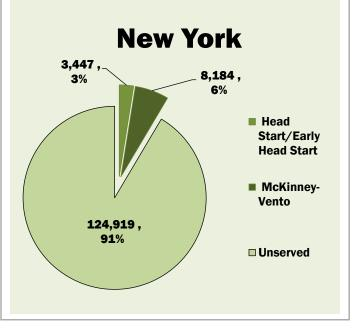
Early Childhood Education

for Children Experiencing Homelessness

Children under age 6

experiencing homelessness

9% served by Head Start/Early Head Start or McKinney-Vento funded ECE programs in 2019⁵



For detailed information on indicator definitions, data sources, and methodology, please see Appendix III.

- McCoy-Roth, M., Mackintosh, B.B., & Murphey, D. (2012). When the bough breaks: The effects of homelessness on young children. Early Childhood Highlights, p. 3. https://www.childtrends.org/wp-content/uploads/2012/02/2012-08EffectHomelessnessChildren.pdf
- 2. U.S. Census Bureau, Population Division. (June 2020). SC-EST2019-AGESEX-CIV: Annual Estimates of the Civilian Population by Single Year of Age and Sex for the United States and States: April 1, 2010 to July 1, 2019. https://www.census.gov/data/tables/time-series/demo/popest/2010s-state-detail.html
- Calculations by authors using methodology established by Bassuk, et al. (2014) and 2019 data from U.S. Department of Education and U.S. Department of Housing and Urban Development.
- 4. Data from the Annie E. Casey Foundation KIDS COUNT data center.
- 5. Data from U.S. Department of Education. (2020). Consolidated State Performance Reports, Part I and U.S. Department of Health and Human Services, Administration for Children and Families. Retrieved July 23 2020. Program Information Reports. Data on children under 6 experiencing homelessness served through Federally-funded child care & home visiting programs collected for the first time in 2017. Percentages in the pie chart may not sum to 100 because of rounding.



Early Childhood Homelessness

Children under age 6

Total population²

734,550

Estimated number experiencing homelessness³

32,189

1 in 23 children



Related Factors

Families experiencing homelessness, whether chronic or episodic, often face other barriers to affordable housing. By understanding these related challenges, states can create sustainable and proactive policy solutions that better address homelessness in their communities.



27% of families with children under 18 have a high housing cost burden4



9% of children under age six had no resident parent in the U.S. labor force4

Early Childhood Education

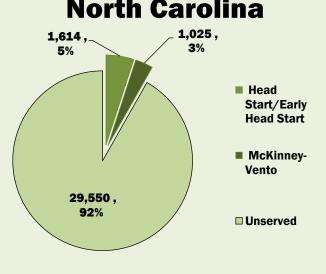
for Children Experiencing Homelessness

Children under age 6

experiencing homelessness

8% served by Head Start/Early Head Start or McKinney-Vento funded ECE programs in 20195

North Carolina



- 1. McCoy-Roth, M., Mackintosh, B.B., & Murphey, D. (2012). When the bough breaks: The effects of homelessness on young children. Early Childhood Highlights, p. 3. https://www.childtrends.org/wp-content/ uploads/2012/02/2012-08EffectHomelessnessChildren.pdf
- 2. U.S. Census Bureau, Population Division. (June 2020). SC-EST2019-AGESEX-CIV: Annual Estimates of the Civilian Population by Single Year of Age and Sex for the United States and States: April 1, 2010 to July 1, 2019. https://www.census.gov/data/tables/time-series/demo/ popest/2010s-state-detail.html
- 3. Calculations by authors using methodology established by Bassuk, et al. (2014) and 2019 data from U.S. Department of Education and U.S. Department of Housing and Urban Development.
- 4. Data from the Annie E. Casey Foundation KIDS COUNT data center.
- 5. Data from U.S. Department of Education. (2020). Consolidated State Performance Reports, Part I and U.S. Department of Health and Human Services, Administration for Children and Families. Retrieved July 23 2020. Program Information Reports. Data on children under 6 experiencing homelessness served through Federally-funded child care & home visiting programs collected for the first time in 2017. Percentages in the pie chart may not sum to 100 because of rounding.



Early Childhood Homelessness

Children under age 6

Total population²

64,724

Estimated number experiencing homelessness³

2,426

1 in 27 children



Related Factors

Families experiencing homelessness, whether chronic or episodic, often face other barriers to affordable housing. By understanding these related challenges, states can create sustainable and proactive policy solutions that better address homelessness in their communities.



18% of families with children under 18 have a high housing cost burden4



5% of children under age six had no resident parent in the U.S. labor force4

Early Childhood Education

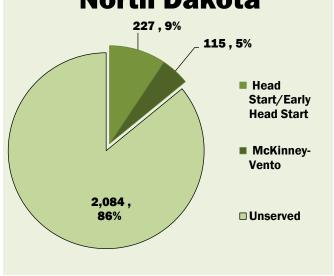
for Children Experiencing Homelessness

Children under age 6

experiencing homelessness

14% served by Head Start/Early Head Start or McKinney-Vento funded ECE programs in 20195





- 1. McCoy-Roth, M., Mackintosh, B.B., & Murphey, D. (2012). When the bough breaks: The effects of homelessness on young children. Early Childhood Highlights, p. 3. https://www.childtrends.org/wp-content/ uploads/2012/02/2012-08EffectHomelessnessChildren.pdf
- 2. U.S. Census Bureau, Population Division. (June 2020). SC-EST2019-AGESEX-CIV: Annual Estimates of the Civilian Population by Single Year of Age and Sex for the United States and States: April 1, 2010 to July 1, 2019. https://www.census.gov/data/tables/time-series/demo/ popest/2010s-state-detail.html
- 3. Calculations by authors using methodology established by Bassuk, et al. (2014) and 2019 data from U.S. Department of Education and U.S. Department of Housing and Urban Development.
- 4. Data from the Annie E. Casey Foundation KIDS COUNT data center.
- 5. Data from U.S. Department of Education. (2020). Consolidated State Performance Reports, Part I and U.S. Department of Health and Human Services, Administration for Children and Families. Retrieved July 23 2020. Program Information Reports. Data on children under 6 experiencing homelessness served through Federally-funded child care & home visiting programs collected for the first time in 2017. Percentages in the pie chart may not sum to 100 because of rounding.



Early Childhood Homelessness

Children under age 6

Total population²

833,142

Estimated number experiencing homelessness³

31,207

or

1 in 27 children



Related Factors

Families experiencing homelessness, whether chronic or episodic, often face other barriers to affordable housing. By understanding these related challenges, states can create sustainable and proactive policy solutions that better address homelessness in their communities.



25% of families with children under 18 have a high housing cost burden⁴



9% of children under age six had no resident parent in the U.S. labor force⁴

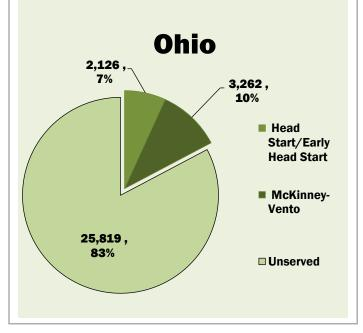
Early Childhood Education

for Children Experiencing Homelessness

Children under age 6

experiencing homelessness

17% <u>served</u> by Head Start/Early Head Start or McKinney-Vento funded ECE programs in 2019⁵



For detailed information on indicator definitions, data sources, and methodology, please see Appendix III.

- 1. McCoy-Roth, M., Mackintosh, B.B., & Murphey, D. (2012). When the bough breaks: The effects of homelessness on young children. Early Childhood Highlights, p. 3. https://www.childtrends.org/wp-content/uploads/2012/02/2012-08EffectHomelessnessChildren.pdf
- 2. U.S. Census Bureau, Population Division. (June 2020). SC-EST2019-AGESEX-CIV: Annual Estimates of the Civilian Population by Single Year of Age and Sex for the United States and States: April 1, 2010 to July 1, 2019. https://www.census.gov/data/tables/time-series/demo/popest/2010s-state-detail.html
- Calculations by authors using methodology established by Bassuk, et al. (2014) and 2019 data from U.S. Department of Education and U.S. Department of Housing and Urban Development.
- 4. Data from the Annie E. Casey Foundation KIDS COUNT data center.
- 5. Data from U.S. Department of Education. (2020). Consolidated State Performance Reports, Part I and U.S. Department of Health and Human Services, Administration for Children and Families. Retrieved July 23 2020. Program Information Reports. Data on children under 6 experiencing homelessness served through Federally-funded child care & home visiting programs collected for the first time in 2017. Percentages in the pie chart may not sum to 100 because of rounding.



Early Childhood Homelessness

Children under age 6

Total population²

308,973

Estimated number experiencing homelessness³

21,294

or

1 in 15 children



Related Factors

Families experiencing homelessness, whether chronic or episodic, often face other barriers to affordable housing. By understanding these related challenges, states can create sustainable and proactive policy solutions that better address homelessness in their communities.



25% of families with children under 18 have a high housing cost burden⁴



9% of children under age six had no resident parent in the U.S. labor force⁴

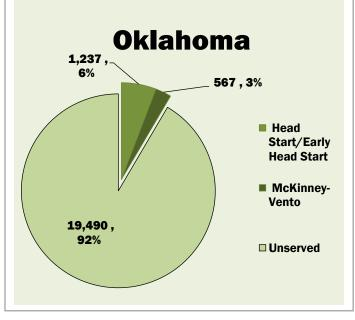
Early Childhood Education

for Children Experiencing Homelessness

Children under age 6

experiencing homelessness

Served by Head Start/Early Head Start or McKinney-Vento funded ECE programs in 20195



For detailed information on indicator definitions, data sources, and methodology, please see Appendix III.

- McCoy-Roth, M., Mackintosh, B.B., & Murphey, D. (2012). When the bough breaks: The effects of homelessness on young children. Early Childhood Highlights, p. 3. https://www.childtrends.org/wp-content/uploads/2012/02/2012-08EffectHomelessnessChildren.pdf
- 2. U.S. Census Bureau, Population Division. (June 2020). SC-EST2019-AGESEX-CIV: Annual Estimates of the Civilian Population by Single Year of Age and Sex for the United States and States: April 1, 2010 to July 1, 2019. https://www.census.gov/data/tables/time-series/demo/popest/2010s-state-detail.html
- Calculations by authors using methodology established by Bassuk, et al. (2014) and 2019 data from U.S. Department of Education and U.S. Department of Housing and Urban Development.
- 4. Data from the Annie E. Casey Foundation KIDS COUNT data center.
- 5. Data from U.S. Department of Education. (2020). Consolidated State Performance Reports, Part I and U.S. Department of Health and Human Services, Administration for Children and Families. Retrieved July 23 2020. Program Information Reports. Data on children under 6 experiencing homelessness served through Federally-funded child care & home visiting programs collected for the first time in 2017. Percentages in the pie chart may not sum to 100 because of rounding.



Early Childhood Homelessness

Children under age 6

Total population²

276,001

Estimated number experiencing homelessness³

21,512

1 in 13 children



Related Factors

Families experiencing homelessness, whether chronic or episodic, often face other barriers to affordable housing. By understanding these related challenges, states can create sustainable and proactive policy solutions that better address homelessness in their communities.



32% of families with children under 18 have a high housing cost burden4



7% of children under age six had no resident parent in the U.S. labor force4

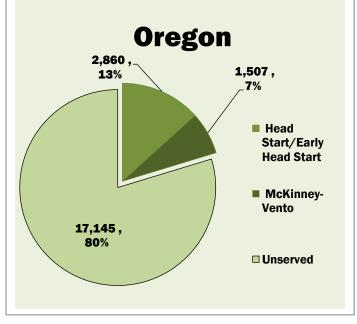
Early Childhood Education

for Children Experiencing Homelessness

Children under age 6

experiencing homelessness

20% served by Head Start/Early Head Start or McKinney-Vento funded ECE programs in 20195



- 1. McCoy-Roth, M., Mackintosh, B.B., & Murphey, D. (2012). When the bough breaks: The effects of homelessness on young children. Early Childhood Highlights, p. 3. https://www.childtrends.org/wp-content/ uploads/2012/02/2012-08EffectHomelessnessChildren.pdf
- 2. U.S. Census Bureau, Population Division. (June 2020). SC-EST2019-AGESEX-CIV: Annual Estimates of the Civilian Population by Single Year of Age and Sex for the United States and States: April 1, 2010 to July 1, 2019. https://www.census.gov/data/tables/time-series/demo/ popest/2010s-state-detail.html
- 3. Calculations by authors using methodology established by Bassuk, et al. (2014) and 2019 data from U.S. Department of Education and U.S. Department of Housing and Urban Development.
- 4. Data from the Annie E. Casey Foundation KIDS COUNT data center.
- 5. Data from U.S. Department of Education. (2020). Consolidated State Performance Reports, Part I and U.S. Department of Health and Human Services, Administration for Children and Families. Retrieved July 23 2020. Program Information Reports. Data on children under 6 experiencing homelessness served through Federally-funded child care & home visiting programs collected for the first time in 2017. Percentages in the pie chart may not sum to 100 because of rounding.



Early Childhood Homelessness

Children under age 6

Total population²

842,742

Estimated number experiencing homelessness³

29,995

1 in 28 children



Related Factors

Families experiencing homelessness, whether chronic or episodic, often face other barriers to affordable housing. By understanding these related challenges, states can create sustainable and proactive policy solutions that better address homelessness in their communities.



27% of families with children under 18 have a high housing cost burden4



7% of children under age six had no resident parent in the U.S. labor force4

Early Childhood Education

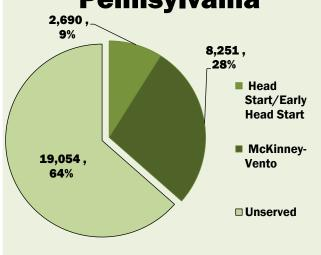
for Children Experiencing Homelessness

Children under age 6

experiencing homelessness

36% served by Head Start/Early Head Start or McKinney-Vento funded ECE programs in 20195





- 1. McCoy-Roth, M., Mackintosh, B.B., & Murphey, D. (2012). When the bough breaks: The effects of homelessness on young children. Early Childhood Highlights, p. 3. https://www.childtrends.org/wp-content/ uploads/2012/02/2012-08EffectHomelessnessChildren.pdf
- 2. U.S. Census Bureau, Population Division. (June 2020). SC-EST2019-AGESEX-CIV: Annual Estimates of the Civilian Population by Single Year of Age and Sex for the United States and States: April 1, 2010 to July 1, 2019. https://www.census.gov/data/tables/time-series/demo/ popest/2010s-state-detail.html
- 3. Calculations by authors using methodology established by Bassuk, et al. (2014) and 2019 data from U.S. Department of Education and U.S. Department of Housing and Urban Development.
- 4. Data from the Annie E. Casey Foundation KIDS COUNT data center.
- 5. Data from U.S. Department of Education. (2020). Consolidated State Performance Reports, Part I and U.S. Department of Health and Human Services, Administration for Children and Families. Retrieved July 23 2020. Program Information Reports. Data on children under 6 experiencing homelessness served through Federally-funded child care & home visiting programs collected for the first time in 2017. Percentages in the pie chart may not sum to 100 because of rounding.



Early Childhood Homelessness

Children under age 6

Total population²


146,455

Estimated number experiencing homelessness³

4,528

or

1 in 32 children



Related Factors

Families experiencing homelessness, whether chronic or episodic, often face other barriers to affordable housing. By understanding these related challenges, states can create sustainable and proactive policy solutions that better address homelessness in their communities.



29% of families with children under 18 have a high housing cost burden⁴



28% of children under age six had no resident parent in the U.S. labor force⁴

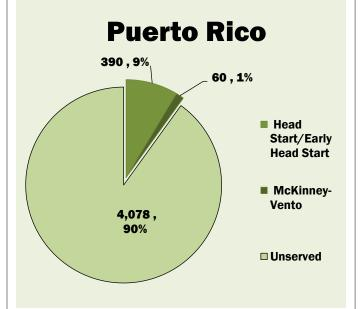
Early Childhood Education

for Children Experiencing Homelessness

Children under age 6

experiencing homelessness

10% <u>served</u> by Head Start/Early Head Start or McKinney-Vento funded ECE programs in 2019⁵



For detailed information on indicator definitions, data sources, and methodology, please see Appendix III.

- McCoy-Roth, M., Mackintosh, B.B., & Murphey, D. (2012). When the bough breaks: The effects of homelessness on young children. Early Childhood Highlights, p. 3. https://www.childtrends.org/wp-content/uploads/2012/02/2012-08EffectHomelessnessChildren.pdf
- 2. U.S. Census Bureau, Population Division. (June 2020). SC-EST2019-AGESEX-CIV: Annual Estimates of the Civilian Population by Single Year of Age and Sex for the United States and States: April 1, 2010 to July 1, 2019. https://www.census.gov/data/tables/time-series/demo/popest/2010s-state-detail.html
- Calculations by authors using methodology established by Bassuk, et al. (2014) and 2019 data from U.S. Department of Education and U.S. Department of Housing and Urban Development.
- 4. Data from the Annie E. Casey Foundation KIDS COUNT data center.
- 5. Data from U.S. Department of Education. (2020). Consolidated State Performance Reports, Part I and U.S. Department of Health and Human Services, Administration for Children and Families. Retrieved July 23 2020. Program Information Reports. Data on children under 6 experiencing homelessness served through Federally-funded child care & home visiting programs collected for the first time in 2017. Percentages in the pie chart may not sum to 100 because of rounding.



Early Childhood Homelessness

Children under age 6

Total population²

65,457

Estimated number experiencing homelessness³

1,409

1 in 46 children



Related Factors

Families experiencing homelessness, whether chronic or episodic, often face other barriers to affordable housing. By understanding these related challenges, states can create sustainable and proactive policy solutions that better address homelessness in their communities.



35% of families with children under 18 have a high housing cost burden4



10% of children under age six had no resident parent in the U.S. labor force4

Early Childhood Education

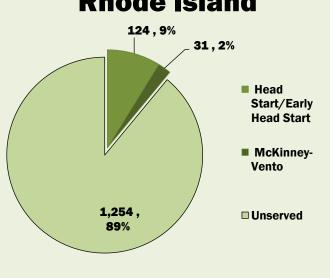
for Children Experiencing Homelessness

Children under age 6

experiencing homelessness

11% served by Head Start/Early Head Start or McKinney-Vento funded ECE programs in 20195

Rhode Island



- 1. McCoy-Roth, M., Mackintosh, B.B., & Murphey, D. (2012). When the bough breaks: The effects of homelessness on young children. Early Childhood Highlights, p. 3. https://www.childtrends.org/wp-content/ uploads/2012/02/2012-08EffectHomelessnessChildren.pdf
- 2. U.S. Census Bureau, Population Division. (June 2020). SC-EST2019-AGESEX-CIV: Annual Estimates of the Civilian Population by Single Year of Age and Sex for the United States and States: April 1, 2010 to July 1, 2019. https://www.census.gov/data/tables/time-series/demo/ popest/2010s-state-detail.html
- 3. Calculations by authors using methodology established by Bassuk, et al. (2014) and 2019 data from U.S. Department of Education and U.S. Department of Housing and Urban Development.
- 4. Data from the Annie E. Casey Foundation KIDS COUNT data center.
- 5. Data from U.S. Department of Education. (2020). Consolidated State Performance Reports, Part I and U.S. Department of Health and Human Services, Administration for Children and Families. Retrieved July 23 2020. Program Information Reports. Data on children under 6 experiencing homelessness served through Federally-funded child care & home visiting programs collected for the first time in 2017. Percentages in the pie chart may not sum to 100 because of rounding.



Early Childhood Homelessness

Children under age 6

Total population²

353,082

Estimated number experiencing homelessness³

11,747

or

1 in 30 children



Related Factors

Families experiencing homelessness, whether chronic or episodic, often face other barriers to affordable housing. By understanding these related challenges, states can create sustainable and proactive policy solutions that better address homelessness in their communities.



27% of families with children under 18 have a high housing cost burden⁴



9% of children under age six had no resident parent in the U.S. labor force⁴

Early Childhood Education

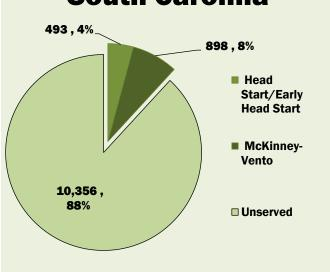
for Children Experiencing Homelessness

Children under age 6

experiencing homelessness

12% <u>served</u> by Head Start/Early Head Start or McKinney-Vento funded ECE programs in 2019⁵

South Carolina



For detailed information on indicator definitions, data sources, and methodology, please see Appendix III.

- 1. McCoy-Roth, M., Mackintosh, B.B., & Murphey, D. (2012). When the bough breaks: The effects of homelessness on young children. Early Childhood Highlights, p. 3. https://www.childtrends.org/wp-content/uploads/2012/02/2012-08EffectHomelessnessChildren.pdf
- 2. U.S. Census Bureau, Population Division. (June 2020). SC-EST2019-AGESEX-CIV: Annual Estimates of the Civilian Population by Single Year of Age and Sex for the United States and States: April 1, 2010 to July 1, 2019. https://www.census.gov/data/tables/time-series/demo/popest/2010s-state-detail.html
- Calculations by authors using methodology established by Bassuk, et al. (2014) and 2019 data from U.S. Department of Education and U.S. Department of Housing and Urban Development.
- 4. Data from the Annie E. Casey Foundation KIDS COUNT data center.
- 5. Data from U.S. Department of Education. (2020). Consolidated State Performance Reports, Part I and U.S. Department of Health and Human Services, Administration for Children and Families. Retrieved July 23 2020. Program Information Reports. Data on children under 6 experiencing homelessness served through Federally-funded child care & home visiting programs collected for the first time in 2017. Percentages in the pie chart may not sum to 100 because of rounding.



Early Childhood Homelessness

Children under age 6

Total population²

73,567

Estimated number experiencing homelessness³

1,796

or

1 in 41 children



Related Factors

Families experiencing homelessness, whether chronic or episodic, often face other barriers to affordable housing. By understanding these related challenges, states can create sustainable and proactive policy solutions that better address homelessness in their communities.



20% of families with children under 18 have a high housing cost burden⁴



8% of children under age six had no resident parent in the U.S. labor force⁴

Early Childhood Education

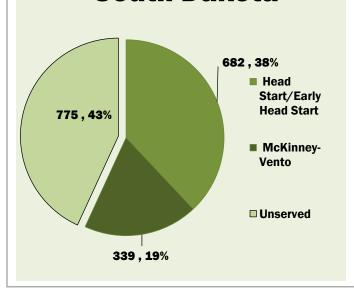
for Children Experiencing Homelessness

Children under age 6

experiencing homelessness

57% <u>served</u> by Head Start/Early Head Start or McKinney-Vento funded ECE programs in 2019⁵

South Dakota



For detailed information on indicator definitions, data sources, and methodology, please see Appendix III.

- McCoy-Roth, M., Mackintosh, B.B., & Murphey, D. (2012). When the bough breaks: The effects of homelessness on young children. Early Childhood Highlights, p. 3. https://www.childtrends.org/wp-content/uploads/2012/02/2012-08EffectHomelessnessChildren.pdf
- 2. U.S. Census Bureau, Population Division. (June 2020). SC-EST2019-AGESEX-CIV: Annual Estimates of the Civilian Population by Single Year of Age and Sex for the United States and States: April 1, 2010 to July 1, 2019. https://www.census.gov/data/tables/time-series/demo/popest/2010s-state-detail.html
- Calculations by authors using methodology established by Bassuk, et al. (2014) and 2019 data from U.S. Department of Education and U.S. Department of Housing and Urban Development.
- 4. Data from the Annie E. Casey Foundation KIDS COUNT data center.
- 5. Data from U.S. Department of Education. (2020). Consolidated State Performance Reports, Part I and U.S. Department of Health and Human Services, Administration for Children and Families. Retrieved July 23 2020. Program Information Reports. Data on children under 6 experiencing homelessness served through Federally-funded child care & home visiting programs collected for the first time in 2017. Percentages in the pie chart may not sum to 100 because of rounding.



Early Childhood Homelessness

Children under age 6

Total population²

491,248

Estimated number experiencing homelessness³

18,692

or

1 in 26 children



Related Factors

Families experiencing homelessness, whether chronic or episodic, often face other barriers to affordable housing. By understanding these related challenges, states can create sustainable and proactive policy solutions that better address homelessness in their communities.



29% of families with children under 18 have a high housing cost burden⁴



11% of children under age six had no resident parent in the U.S. labor force⁴

Early Childhood Education

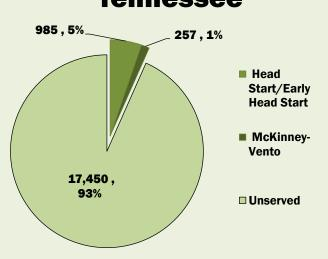
for Children Experiencing Homelessness

Children under age 6

experiencing homelessness

7% <u>served</u> by Head Start/Early Head Start or McKinney-Vento funded ECE programs in 2019⁵

Tennessee



For detailed information on indicator definitions, data sources, and methodology, please see Appendix III.

- 1. McCoy-Roth, M., Mackintosh, B.B., & Murphey, D. (2012). When the bough breaks: The effects of homelessness on young children. Early Childhood Highlights, p. 3. https://www.childtrends.org/wp-content/uploads/2012/02/2012-08EffectHomelessnessChildren.pdf
- 2. U.S. Census Bureau, Population Division. (June 2020). SC-EST2019-AGESEX-CIV: Annual Estimates of the Civilian Population by Single Year of Age and Sex for the United States and States: April 1, 2010 to July 1, 2019. https://www.census.gov/data/tables/time-series/demo/popest/2010s-state-detail.html
- Calculations by authors using methodology established by Bassuk, et al. (2014) and 2019 data from U.S. Department of Education and U.S. Department of Housing and Urban Development.
- 4. Data from the Annie E. Casey Foundation KIDS COUNT data center.
- 5. Data from U.S. Department of Education. (2020). Consolidated State Performance Reports, Part I and U.S. Department of Health and Human Services, Administration for Children and Families. Retrieved July 23 2020. Program Information Reports. Data on children under 6 experiencing homelessness served through Federally-funded child care & home visiting programs collected for the first time in 2017. Percentages in the pie chart may not sum to 100 because of rounding.



Early Childhood Homelessness

Children under age 6

Total population²

2,406,755

Estimated number experiencing homelessness³

101,583

or

1 in 24 children



Related Factors

Families experiencing homelessness, whether chronic or episodic, often face other barriers to affordable housing. By understanding these related challenges, states can create sustainable and proactive policy solutions that better address homelessness in their communities.



32% of families with children under 18 have a high housing cost burden⁴



10% of children under age six had no resident parent in the U.S. labor force⁴

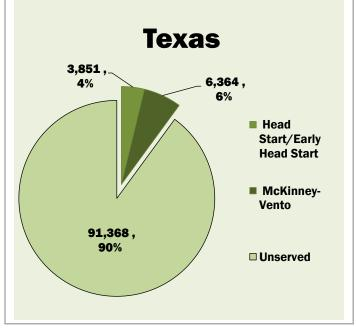
Early Childhood Education

for Children Experiencing Homelessness

Children under age 6

experiencing homelessness

10% <u>served</u> by Head Start/Early Head Start or McKinney-Vento funded ECE programs in 2019⁵



For detailed information on indicator definitions, data sources, and methodology, please see Appendix III.

- McCoy-Roth, M., Mackintosh, B.B., & Murphey, D. (2012). When the bough breaks: The effects of homelessness on young children. Early Childhood Highlights, p. 3. https://www.childtrends.org/wp-content/uploads/2012/02/2012-08EffectHomelessnessChildren.pdf
- 2. U.S. Census Bureau, Population Division. (June 2020). SC-EST2019-AGESEX-CIV: Annual Estimates of the Civilian Population by Single Year of Age and Sex for the United States and States: April 1, 2010 to July 1, 2019. https://www.census.gov/data/tables/time-series/demo/popest/2010s-state-detail.html
- Calculations by authors using methodology established by Bassuk, et al. (2014) and 2019 data from U.S. Department of Education and U.S. Department of Housing and Urban Development.
- 4. Data from the Annie E. Casey Foundation KIDS COUNT data center.
- 5. Data from U.S. Department of Education. (2020). Consolidated State Performance Reports, Part I and U.S. Department of Health and Human Services, Administration for Children and Families. Retrieved July 23 2020. Program Information Reports. Data on children under 6 experiencing homelessness served through Federally-funded child care & home visiting programs collected for the first time in 2017. Percentages in the pie chart may not sum to 100 because of rounding.



Early Childhood Homelessness

Children under age 6

Total population²

299,171

Estimated number experiencing homelessness³

13,086

۸r

1 in 23 children



Related Factors

Families experiencing homelessness, whether chronic or episodic, often face other barriers to affordable housing. By understanding these related challenges, states can create sustainable and proactive policy solutions that better address homelessness in their communities.



23% of families with children under 18 have a high housing cost burden⁴



4% of children under age six had no resident parent in the U.S. labor force⁴

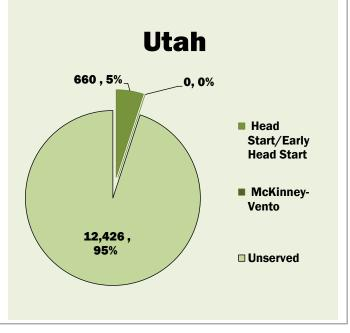
Early Childhood Education

for Children Experiencing Homelessness

Children under age 6

experiencing homelessness

5% <u>served</u> by Head Start/Early Head Start or McKinney-Vento funded ECE programs in 2019⁵



For detailed information on indicator definitions, data sources, and methodology, please see Appendix III.

- 1. McCoy-Roth, M., Mackintosh, B.B., & Murphey, D. (2012). When the bough breaks: The effects of homelessness on young children. Early Childhood Highlights, p. 3. https://www.childtrends.org/wp-content/uploads/2012/02/2012-08EffectHomelessnessChildren.pdf
- 2. U.S. Census Bureau, Population Division. (June 2020). SC-EST2019-AGESEX-CIV: Annual Estimates of the Civilian Population by Single Year of Age and Sex for the United States and States: April 1, 2010 to July 1, 2019. https://www.census.gov/data/tables/time-series/demo/popest/2010s-state-detail.html
- Calculations by authors using methodology established by Bassuk, et al. (2014) and 2019 data from U.S. Department of Education and U.S. Department of Housing and Urban Development.
- 4. Data from the Annie E. Casey Foundation KIDS COUNT data center.
- 5. Data from U.S. Department of Education. (2020). Consolidated State Performance Reports, Part I and U.S. Department of Health and Human Services, Administration for Children and Families. Retrieved July 23 2020. Program Information Reports. Data on children under 6 experiencing homelessness served through Federally-funded child care & home visiting programs collected for the first time in 2017. Percentages in the pie chart may not sum to 100 because of rounding.



Early Childhood Homelessness

Children under age 6

Total population²

35,273

Estimated number experiencing homelessness³

909

or

1 in 39 children



Related Factors

Families experiencing homelessness, whether chronic or episodic, often face other barriers to affordable housing. By understanding these related challenges, states can create sustainable and proactive policy solutions that better address homelessness in their communities.



26% of families with children under 18 have a high housing cost burden⁴



6% of children under age six had no resident parent in the U.S. labor force⁴

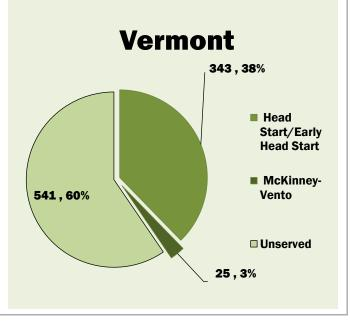
Early Childhood Education

for Children Experiencing Homelessness

Children under age 6

experiencing homelessness

40% served by Head Start/Early Head Start or McKinney-Vento funded ECE programs in 2019⁵



For detailed information on indicator definitions, data sources, and methodology, please see Appendix III.

- McCoy-Roth, M., Mackintosh, B.B., & Murphey, D. (2012). When the bough breaks: The effects of homelessness on young children. Early Childhood Highlights, p. 3. https://www.childtrends.org/wp-content/uploads/2012/02/2012-08EffectHomelessnessChildren.pdf
- 2. U.S. Census Bureau, Population Division. (June 2020). SC-EST2019-AGESEX-CIV: Annual Estimates of the Civilian Population by Single Year of Age and Sex for the United States and States: April 1, 2010 to July 1, 2019. https://www.census.gov/data/tables/time-series/demo/popest/2010s-state-detail.html
- Calculations by authors using methodology established by Bassuk, et al. (2014) and 2019 data from U.S. Department of Education and U.S. Department of Housing and Urban Development.
- 4. Data from the Annie E. Casey Foundation KIDS COUNT data center.
- 5. Data from U.S. Department of Education. (2020). Consolidated State Performance Reports, Part I and U.S. Department of Health and Human Services, Administration for Children and Families. Retrieved July 23 2020. Program Information Reports. Data on children under 6 experiencing homelessness served through Federally-funded child care & home visiting programs collected for the first time in 2017. Percentages in the pie chart may not sum to 100 because of rounding.



Early Childhood Homelessness

Children under age 6

Total population²


608,289

Estimated number experiencing homelessness³

19,218

or

1 in 32 children



Related Factors

Families experiencing homelessness, whether chronic or episodic, often face other barriers to affordable housing. By understanding these related challenges, states can create sustainable and proactive policy solutions that better address homelessness in their communities.



29% of families with children under 18 have a high housing cost burden⁴



8% of children under age six had no resident parent in the U.S. labor force⁴

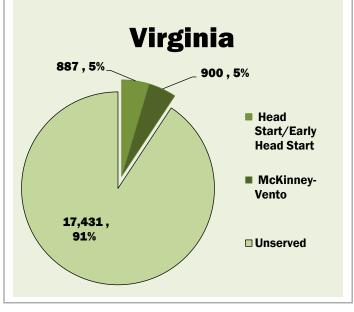
Early Childhood Education

for Children Experiencing Homelessness

Children under age 6

experiencing homelessness

9% served by Head Start/Early Head Start or McKinney-Vento funded ECE programs in 2019⁵



For detailed information on indicator definitions, data sources, and methodology, please see Appendix III.

- McCoy-Roth, M., Mackintosh, B.B., & Murphey, D. (2012). When the bough breaks: The effects of homelessness on young children. Early Childhood Highlights, p. 3. https://www.childtrends.org/wp-content/uploads/2012/02/2012-08EffectHomelessnessChildren.pdf
- 2. U.S. Census Bureau, Population Division. (June 2020). SC-EST2019-AGESEX-CIV: Annual Estimates of the Civilian Population by Single Year of Age and Sex for the United States and States: April 1, 2010 to July 1, 2019. https://www.census.gov/data/tables/time-series/demo/popest/2010s-state-detail.html
- Calculations by authors using methodology established by Bassuk, et al. (2014) and 2019 data from U.S. Department of Education and U.S. Department of Housing and Urban Development.
- 4. Data from the Annie E. Casey Foundation KIDS COUNT data center.
- 5. Data from U.S. Department of Education. (2020). Consolidated State Performance Reports, Part I and U.S. Department of Health and Human Services, Administration for Children and Families. Retrieved July 23 2020. Program Information Reports. Data on children under 6 experiencing homelessness served through Federally-funded child care & home visiting programs collected for the first time in 2017. Percentages in the pie chart may not sum to 100 because of rounding.



Early Childhood Homelessness

Children under age 6

Total population²

550,167

Estimated number experiencing homelessness³

37,623

1 in 15 children



Related Factors

Families experiencing homelessness, whether chronic or episodic, often face other barriers to affordable housing. By understanding these related challenges, states can create sustainable and proactive policy solutions that better address homelessness in their communities.



30% of families with children under 18 have a high housing cost burden4



6% of children under age six had no resident parent in the U.S. labor force4

Early Childhood Education

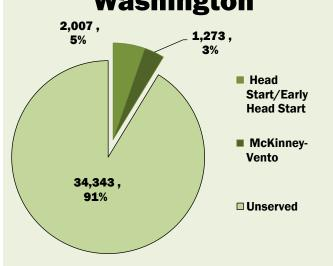
for Children Experiencing Homelessness

Children under age 6

experiencing homelessness

9% served by Head Start/Early Head Start or McKinney-Vento funded ECE programs in 20195

Washington



- 1. McCoy-Roth, M., Mackintosh, B.B., & Murphey, D. (2012). When the bough breaks: The effects of homelessness on young children. Early Childhood Highlights, p. 3. https://www.childtrends.org/wp-content/ uploads/2012/02/2012-08EffectHomelessnessChildren.pdf
- 2. U.S. Census Bureau, Population Division. (June 2020). SC-EST2019-AGESEX-CIV: Annual Estimates of the Civilian Population by Single Year of Age and Sex for the United States and States: April 1, 2010 to July 1, 2019. https://www.census.gov/data/tables/time-series/demo/ popest/2010s-state-detail.html
- 3. Calculations by authors using methodology established by Bassuk, et al. (2014) and 2019 data from U.S. Department of Education and U.S. Department of Housing and Urban Development.
- 4. Data from the Annie E. Casey Foundation KIDS COUNT data center.
- 5. Data from U.S. Department of Education. (2020). Consolidated State Performance Reports, Part I and U.S. Department of Health and Human Services, Administration for Children and Families. Retrieved July 23 2020. Program Information Reports. Data on children under 6 experiencing homelessness served through Federally-funded child care & home visiting programs collected for the first time in 2017. Percentages in the pie chart may not sum to 100 because of rounding.



Early Childhood Homelessness

Children under age 6

Total population²

112,986

Estimated number experiencing homelessness³

9,736

or

1 in 12 children



Related Factors

Families experiencing homelessness, whether chronic or episodic, often face other barriers to affordable housing. By understanding these related challenges, states can create sustainable and proactive policy solutions that better address homelessness in their communities.



24% of families with children under 18 have a high housing cost burden⁴



14% of children under age six had no resident parent in the U.S. labor force⁴

Early Childhood Education

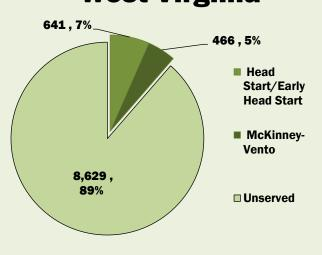
for Children Experiencing Homelessness

Children under age 6

experiencing homelessness

11% <u>served</u> by Head Start/Early Head Start or McKinney-Vento funded ECE programs in 2019⁵

West Virginia



For detailed information on indicator definitions, data sources, and methodology, please see Appendix III.

- 1. McCoy-Roth, M., Mackintosh, B.B., & Murphey, D. (2012). When the bough breaks: The effects of homelessness on young children. Early Childhood Highlights, p. 3. https://www.childtrends.org/wp-content/uploads/2012/02/2012-08EffectHomelessnessChildren.pdf
- 2. U.S. Census Bureau, Population Division. (June 2020). SC-EST2019-AGESEX-CIV: Annual Estimates of the Civilian Population by Single Year of Age and Sex for the United States and States: April 1, 2010 to July 1, 2019. https://www.census.gov/data/tables/time-series/demo/popest/2010s-state-detail.html
- Calculations by authors using methodology established by Bassuk, et al. (2014) and 2019 data from U.S. Department of Education and U.S. Department of Housing and Urban Development.
- 4. Data from the Annie E. Casey Foundation KIDS COUNT data center.
- 5. Data from U.S. Department of Education. (2020). Consolidated State Performance Reports, Part I and U.S. Department of Health and Human Services, Administration for Children and Families. Retrieved July 23 2020. Program Information Reports. Data on children under 6 experiencing homelessness served through Federally-funded child care & home visiting programs collected for the first time in 2017. Percentages in the pie chart may not sum to 100 because of rounding.



Early Childhood Homelessness

Children under age 6

Total population²

398,733

Estimated number experiencing homelessness³

16,537

or

1 in 24 children



Related Factors

Families experiencing homelessness, whether chronic or episodic, often face other barriers to affordable housing. By understanding these related challenges, states can create sustainable and proactive policy solutions that better address homelessness in their communities.



23% of families with children under 18 have a high housing cost burden⁴



6% of children under age six had no resident parent in the U.S. labor force⁴

Early Childhood Education

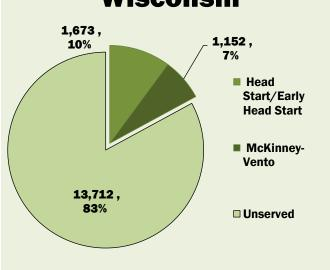
for Children Experiencing Homelessness

Children under age 6

experiencing homelessness

17% <u>served</u> by Head Start/Early Head Start or McKinney-Vento funded ECE programs in 2019⁵

Wisconsin



For detailed information on indicator definitions, data sources, and methodology, please see Appendix III.

- McCoy-Roth, M., Mackintosh, B.B., & Murphey, D. (2012). When the bough breaks: The effects of homelessness on young children. Early Childhood Highlights, p. 3. https://www.childtrends.org/wp-content/uploads/2012/02/2012-08EffectHomelessnessChildren.pdf
- 2. U.S. Census Bureau, Population Division. (June 2020). SC-EST2019-AGESEX-CIV: Annual Estimates of the Civilian Population by Single Year of Age and Sex for the United States and States: April 1, 2010 to July 1, 2019. https://www.census.gov/data/tables/time-series/demo/popest/2010s-state-detail.html
- Calculations by authors using methodology established by Bassuk, et al. (2014) and 2019 data from U.S. Department of Education and U.S. Department of Housing and Urban Development.
- 4. Data from the Annie E. Casey Foundation KIDS COUNT data center.
- 5. Data from U.S. Department of Education. (2020). Consolidated State Performance Reports, Part I and U.S. Department of Health and Human Services, Administration for Children and Families. Retrieved July 23 2020. Program Information Reports. Data on children under 6 experiencing homelessness served through Federally-funded child care & home visiting programs collected for the first time in 2017. Percentages in the pie chart may not sum to 100 because of rounding.



Early Childhood Homelessness

Children under age 6

Total population²

42,283

Estimated number experiencing homelessness³

1,708

or

1 in 25 children



Related Factors

Families experiencing homelessness, whether chronic or episodic, often face other barriers to affordable housing. By understanding these related challenges, states can create sustainable and proactive policy solutions that better address homelessness in their communities.



20% of families with children under 18 have a high housing cost burden⁴



7% of children under age six had no resident parent in the U.S. labor force⁴

Early Childhood Education

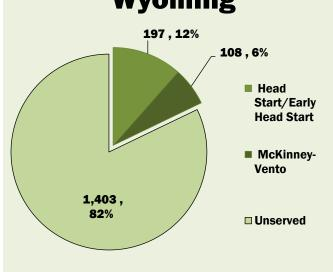
for Children Experiencing Homelessness

Children under age 6

experiencing homelessness

18% <u>served</u> by Head Start/Early Head Start or McKinney-Vento funded ECE programs in 2019⁵

Wyoming



For detailed information on indicator definitions, data sources, and methodology, please see Appendix III.

- McCoy-Roth, M., Mackintosh, B.B., & Murphey, D. (2012). When the bough breaks: The effects of homelessness on young children. Early Childhood Highlights, p. 3. https://www.childtrends.org/wp-content/uploads/2012/02/2012-08EffectHomelessnessChildren.pdf
- 2. U.S. Census Bureau, Population Division. (June 2020). SC-EST2019-AGESEX-CIV: Annual Estimates of the Civilian Population by Single Year of Age and Sex for the United States and States: April 1, 2010 to July 1, 2019. https://www.census.gov/data/tables/time-series/demo/popest/2010s-state-detail.html
- Calculations by authors using methodology established by Bassuk, et al. (2014) and 2019 data from U.S. Department of Education and U.S. Department of Housing and Urban Development.
- 4. Data from the Annie E. Casey Foundation KIDS COUNT data center.
- 5. Data from U.S. Department of Education. (2020). Consolidated State Performance Reports, Part I and U.S. Department of Health and Human Services, Administration for Children and Families. Retrieved July 23 2020. Program Information Reports. Data on children under 6 experiencing homelessness served through Federally-funded child care & home visiting programs collected for the first time in 2017. Percentages in the pie chart may not sum to 100 because of rounding.



Appendix I: Data Sources and Methodology

Early Childhood Homelessness State Profiles: 2018-19 compiles data from multiple sources to provide policymakers and practitioners with information on the extent of early childhood homelessness and the availability of federally funded early childhood education for young children experiencing homelessness across the United States. It also includes information about related economic factors that create barriers to stable, affordable housing for families.

Data Sources

All data contained in this report are publicly available. Unless otherwise noted in the Methodology section below, data are from 2018 to 2019²¹ and refer specifically to children under the age of six. Data for the profiles were drawn from the following sources:

The Annie E. Casey Foundation, KIDS COUNT data center. Children living in households with a high housing cost burden. Retrieved national data from https://datacenter.kidscount.org/data/tables/7244children-living-in-households-with-a-high-housing-costburden#detailed/1/any/false/37,871,870,573,869,36,868,867,133,38/any/14287,14288, state data from https://datacenter.kidscount.org/data/tables/7244-children-living-in-households-with-a-high-housing-costburden#detailed/2/2-53/false/37,871,870,573,869,36,868,867,133,38/any/14287,14288

The Annie E. Casey Foundation, KIDS COUNT data center. Children under age six with no resident parent in the labor force in the United States. Retrieved national data from https://datacenter.kidscount.org/data/tables/5056-children-under-age-6-with-no-parent-in-the-laborforce?loc=1&loct=1#detailed/1/any/false/37,871,870,573,869,36,868,867,133,38/any/11470,11471, state data from https://datacenter.kidscount.org/data/tables/5056-children-under-age-6-with-no-parent-in-thelabor-force?loc=1&loct=1#detailed/2/2-53/false/37,871,870,573,869,36,868,867,133,38/any/11470,11471

U.S. Census Bureau, Population Division. Annual Estimates of the Civilian Population by Single Year of Age and Sex for the United States and States: April 1, 2010, to July 1, 2019. Retrieved from https://www.census.gov/data/tables/time-series/demo/popest/2010s-state-detail.html

U.S. Department of Education. Homeless children and youth served by McKinney-Vento subgrants-Ages birth through 2: from 2018-19. To request data files, contact EDFacts Support: https://www2.ed.gov/about/inits/ed/edfacts/eden/contacts.html

²¹ Data from the KIDS COUNT Data Center and the U.S. Census Bureau are reported for the calendar year rather than for the school year.

U.S. Department of Education. Total number of homeless students enrolled in LEAs with or without McKinney-Vento subgrants - Total: 2018-19. To request data files, contact EDFacts Support: https://www2.ed.gov/about/inits/ed/edfacts/eden/contacts.html

U.S. Department of Education. Total number of homeless students enrolled in LEAs with or without McKinney-Vento subgrants - Ages 3 to 5: 2018-19. To request data files, contact EDFacts Support: https://www2.ed.gov/about/inits/ed/edfacts/eden/contacts.html

U.S. Department of Education. Total number of homeless students served by McKinney-Vento subgrants - Ages 3 to 5: 2018-19. To request data files, contact EDFacts Support: https://www2.ed.gov/about/inits/ed/edfacts/eden/contacts.html

U.S. Department of Health and Human Services, Administration for Children and Families, Office of Head Start. (2019). Program information report: Total number of children experiencing homelessness that were served during the enrollment year. To request data files, contact the Office of Head Start: https://www.acf.hhs.gov/ohs

Methodology

This report follows five previous volumes of the Early Childhood Homelessness State Profiles prepared by HHS (January 2016 & June 2017²²) and by ED (December 2018,²³ June 2019,²⁴ & February 2020²⁵). In each volume, reported data was gathered from the data sources outlined above, or calculated using previously established strategies. The following sections provide additional detail about the methodology for each variable reported in the profiles.

Early Childhood Homelessness

The number of children under age six in each state was calculated using single year of age population estimates from the U.S. Census Bureau, Population Estimate Program.²⁶

²² The 2016 and 2017 reports prepared by ACF are no longer available online.

²³ 2018 Report: https://www2.ed.gov/rschstat/eval/disadv/homeless/early-childhood-homelessness-state- profiles.pdf

²⁴ 2019 Report: https://www2.ed.gov/rschstat/eval/disadv/homeless/early-childhood-homelessness-stateprofiles-2019.pdf

²⁵ 2020 Report: https://www2.ed.gov/rschstat/eval/disadv/homeless/early-childhood-homelessness-state- profiles-2020.pdf

²⁶ U.S. Census Bureau, Population Division. (June 2020). SC-EST2019-AGESEX-CIV: Annual Estimates of the Civilian Population by Single Year of Age and Sex for the United States and States: April 1, 2010, to July 1, 2019. https://www.census.gov/data/tables/time-series/demo/popest/2010s-state-detail.html

There are few existing estimates of the number of children under age six experiencing homelessness in the United States, and existing estimates may significantly underestimate this population. Data from ED's Education for Homeless Children and Youth Program are among the most comprehensive sources of data on children under 18 experiencing homelessness in the United States because state and local educational agencies (LEAs) are required to identify and report the number of children who are experiencing homelessness in their service areas.

However, these data may not include all children experiencing homelessness under age three, and they most commonly refer to children in the LEA-administered early childhood programs. Thus, these numbers could underestimate at a statistically significant level the prevalence of homelessness in the early childhood period.

To better estimate the total population of children under age six who experience homelessness, the state profiles adopt the methodology used by the National Center for Family Homelessness in America's Youngest Outcasts: A Report Card on Child Homelessness²⁷ (Bassuk et al., 2014). Broadly speaking, this methodology leverages ED's comprehensive data on the number of children in grades K-12 experiencing homelessness to estimate early childhood homelessness. This research estimated that about half (49.2 percent) of all children experiencing sheltered homelessness in 2018 were under age six (HUD, 2020).²⁸ This methodology assumes that ED's count of children in grades K-12 experiencing homelessness represents 50.8 percent of the overall population of children experiencing homelessness. The calculation uses this proportion to estimate the number of children under age six experiencing homelessness nationally and in each state.

For example, for 2018-19, ED's data demonstrate that 1,339,709 children in grades K-12 experienced homelessness nationwide in 2018-19. This figure does not include children ages three to five who are enrolled in public preschool, but who are not yet in kindergarten.

The number of children in grades K-12 experiencing homelessness is divided by .508 to estimate the total number of children under age 18 experiencing homelessness nationwide:

1,297,513/.508 = 2,637,222

²⁷ <u>https://www.air.org/sites/default/files/downloads/report/Americas-Youngest-Outcasts-Child-Homelessness-</u> Nov2014.pdf

²⁸ The January 2016 edition of the state profiles estimated that 51 percent of all children experiencing homelessness are under age 6 based on data using different research. Thus, the data presented in the 2017, 2018, 2019, and 2020 editions of the state profiles should not be directly compared with data in the January 2016 report.

We then multiply this estimate of the total number of children experiencing homelessness by .492 to approximate the number of children under age six experiencing homelessness nationwide in 2018-19:

$$2,637,222 \times .492 = 1,297,513$$

While data calculated using this Bassuk et al. (2014) model comes closer to conveying the extent of early childhood homelessness than some other estimates, it should be viewed as conservative. Bassuk and colleagues outline several limitations that suggest the estimates remain an undercount. While all school districts are required to report data on the enrollment of children experiencing homelessness to the Federal government, not all school districts are able to provide them. Where data is available, stigma or embarrassment surrounding homelessness may discourage some children and families from sharing their housing status with their local school. Further, the ED data only represents children who are enrolled in public schools.

To calculate the portion of children under age six experiencing homelessness in each state, the estimated number of children under age six experiencing homelessness is divided by the total population of children under age six in each state.

Early Childhood Education for Children Experiencing Homelessness

The number of young children and families experiencing homelessness enrolled in Head Start/Early Head Start, including the Migrant and American Indian and Alaska Native programs, is reported each year to the Office of Head Start directly by Head Start grantees. These figures are available online through the Head Start Program Information Report database and represent a full program year. The national estimate of children experiencing homelessness served by Head Start/Early Head Start includes programs in U.S. territories.

The number of young children served by McKinney-Vento subgrants to school districts is collected through the Consolidated State Performance Report, Part I. Data on the number of children served by a McKinney-Vento subgrant is submitted by school districts and includes children under age six. Estimates of the number of children served are likely conservative because some states do not require school districts to report data on the number of children under age three who are served by McKinney-Vento subgrants.

To calculate the portion of children under age six experiencing homelessness that are served by federally funded early childhood education (ECE) programs, we added the number served by Head Start programs and McKinney-Vento subgrants and divided by the estimated number of children under age six experiencing homelessness, rounding to the nearest percentage point. We then used the proportion of children served to estimate the proportion of children not served by either of the programs. It is possible that this total includes some duplicates (children

served by both programs), though we would expect duplicates to be relatively few because LEAs comprise a minority of Head Start grantees nationwide.

These estimates do not account for young children experiencing homelessness served through Child Care and Development Fund (CCDF, subsidized child care) and the Individuals with Disabilities Education Act (IDEA) Part C, and IDEA's Part B section 619 programs (early intervention, special education, and related services for infants, toddlers, and preschool children with disabilities) because these data are not currently available but will be collected in future years. We expect that the CCDF program will begin reporting data on the number of young children experiencing homelessness served in future years; integrating these data into future reports will further refine estimates of the proportion of children served and not served by federally funded early care and education programs.

Related Factors

Data for the Related Factors section were drawn directly from the Annie E. Casey Foundation's KIDS COUNT Data Center.

The percentage of families experiencing a high housing cost burden includes all families with a child under age 18. A high housing cost burden is defined as a family that spends 30 percent or more of monthly income on housing costs.

The percentage of children under age six with no parent in the U.S. labor force is defined as the percentage of young children under age six whose resident parents are not in the civilian labor force.

References

Bassuk, E. L., DeCandia, C. J., Beach, C. A., & Berman, F. (2014). America's youngest outcasts: A report card on child homelessness. Newton Centre, MA: American Institutes for Research. Retrieved from: https://www.air.org/sites/default/files/downloads/report/Americas-Youngest-Outcasts-Child-Homelessness-Nov2014.pdf

U.S. Department of Housing and Urban Development. (2020). 2018 annual homeless assessment report, part 2: Estimates of homelessness in the U.S. Retrieved from https://www.huduser.gov/portal/sites/default/files/pdf/2018-AHAR-Part-2.pdf

Appendix II: Federal Definitions of Homelessness

Homelessness is defined in different ways depending on the respective Federal law. Below are Federal definitions and key terms that are used when talking about "homeless children and vouths."

McKinney-Vento Homeless Assistance Act Definition of "Homeless Children and Youths"

Federal programs operated under the following laws use the McKinney-Vento Homeless Assistance Act definition of "homeless children and youths" found in section 725(2) of the Act (42 U.S.C. § 11434a(2)), to determine services for homeless children, including:

- the Elementary and Secondary Education Act of 1965,
- the Individuals with Disabilities Education Act (IDEA), and
- the Head Start Act.

Under section 725(2) of the Act (42 U.S.C. § 11434a(2)), the term "homeless children and youths"—

- A. means individuals who lack a fixed, regular, and adequate nighttime residence (within the meaning of section 103(a)(1) of the McKinney-Vento Homeless Assistance Act); and
- B. includes
 - children and youths who are sharing the housing of other persons due to loss of housing, economic hardship, or a similar reason; are living in motels, hotels, trailer parks, or camping grounds due to the lack of alternative adequate accommodations; are living in emergency or transitional shelters; or are abandoned in hospitals;²⁹
 - ii. children and youths who have a primary nighttime residence that is a public or private place not designed for or ordinarily used as a regular sleeping accommodation for human beings (within the meaning of section 103(a)(2)(C) of the McKinney-Vento Homeless Assistance Act);

²⁹ "Awaiting foster care placement" was deleted from the definition of "homeless children and youths" during reauthorization of the McKinney-Vento Homeless Assistance Act in 2015. For "covered" tates (i.e., those that have a statutory law that defines or describes the phrase "awaiting foster care placement" for purposes of a program under Subtitle VII-B of the McKinney-Vento Homeless Assistance Act), the effective date for this change was December 10, 2017. For non-covered states, the effective date for this change was December 10, 2016.

- iii. children and youths who are living in cars, parks, public spaces, abandoned buildings, substandard housing, bus or train stations, or similar settings; and
- migratory children (as such term is defined in section 1309 of the Elementary iv. and Secondary Education Act of 1965) who qualify as homeless for the purposes of this subtitle because the children are living in circumstances described in clauses (i) through (iii).

Homeless Emergency Assistance and Rapid Transition to Housing Act of 2009 ("HEARTH Act") Definition of "Homeless"

Among other things, the Homeless Emergency Assistance and Rapid Transition to Housing Act of 2009 modified the definition of "homeless" used by the U.S. Department of Housing and Urban Development (HUD). See 42 U.S.C. § 11302. The current definition of "homeless" used by HUD, as reflected in 24 C.F.R. § 583.5, is:

- 1) An individual or family who lacks a fixed, regular, and adequate nighttime residence, meaning:
 - i) An individual or family with a primary nighttime residence that is a public or private place not designed for or ordinarily used as a regular sleeping accommodation for human beings, including a car, park, abandoned building, bus or train station, airport, or camping ground;
 - ii) An individual or family living in a supervised publicly or privately-operated shelter designated to provide temporary living arrangements (including congregate shelters, transitional, and hotels and motels paid for by charitable organizations or by Federal, state, or local government programs for low-income individuals); or
 - iii) An individual who is exiting an institution where he or she resided for 90 days or less and who resided in an emergency shelter or place not meant for human habitation immediately before entering that institution;
- 2) An individual or family who will imminently lose their primary nighttime residence, provided that:
 - i) The primary nighttime residence will be lost within 14 days of the date of application for homeless assistance;
 - ii) No subsequent residence has been identified; and
 - iii) The individual or family lacks the resources or support networks, e.g., family, friends, faith-based, or other social networks, needed to obtain other permanent housing;

- 3) Unaccompanied youth under 25 years of age, or families with children and youth, who do not otherwise qualify as homeless under this definition, but who:
 - i) Are defined as homeless under section 387 of the Runaway and Homeless Youth Act (42 U.S.C. § 5732a), section 637 of the Head Start Act (42 U.S.C. § 9832), section 41403 of the Violence Against Women Act of 1994 (42 U.S.C. § 14043e-2), section 330(h) of the Public Health Service Act (42 U.S.C. § 254b(h)), section 3 of the Food and Nutrition Act of 2008 (7 U.S.C. § 2012), section 17(b) of the Child Nutrition Act of 1966 (42 U.S.C. § 1786(b)), or section 725 of the McKinney-Vento Homeless Assistance Act (42 U.S.C. § 11434a);
 - ii) Have not had a lease, ownership interest, or occupancy agreement in permanent housing at any time during the 60 days immediately preceding the date of application for homeless assistance;
 - iii) Have experienced persistent instability as measured by two moves or more during the 60-day period immediately preceding the date of applying for homeless assistance; and
 - iv) Can be expected to continue in such status for an extended period of time because of chronic disabilities, chronic physical health or mental health conditions, substance addiction, histories of domestic violence or childhood abuse (including neglect), the presence of a child or youth with a disability, or two or more barriers to employment, which include the lack of a high school degree or General Education Development (GED), illiteracy, low English proficiency, a history of incarceration or detention for criminal activity, and a history of unstable employment; or
- 4) Any individual or family who:
 - Is fleeing, or is attempting to flee, domestic violence, dating violence, sexual assault, stalking, or other dangerous or life-threatening conditions that relate to violence against the individual or a family member, including a child, that has either taken place within the individual's or family's primary nighttime residence or has made the individual or family afraid to return to their primary nighttime residence;
 - ii) Has no other residence; and
 - iii) Lacks the resources or support networks, e.g., family, friends, and faith-based, or other social networks, to obtain other permanent housing.

Appendix III: Federally Funded Early Childhood Programs

Head Start

https://eclkc.ohs.acf.hhs.gov/

Head Start, administered by the U.S. Department of Health and Human Services (HHS) through the Office of Head Start at the Administration for Children and Families (ACF), is a comprehensive child development program that serves children from birth to age five, pregnant women, and their families. It is a child-focused, multi-generational program with the overall goal of increasing the school readiness of young children in low-income families. The children of families experiencing homelessness are categorically eligible for Head Start and are identified and prioritized for enrollment.

Head Start and Early Head Start provide children and their families with services related to education; nutrition; developmental, medical, and dental screenings; immunizations; mental health and social services referrals; family engagement; and in some cases transportation. Head Start was reauthorized by the Improving Head Start for School Readiness Act of 2007 (Public Law 110-134). In this reauthorization, age-eligible children whose families are determined to be homeless are categorically eligible for Head Start and Early Head Start programs. Many Head Start grantees serve families experiencing homelessness through home-based and center-based programs, both of which provide many supportive services to children and families regardless of their living circumstances.

Child Care and Development Fund

https://www.acf.hhs.gov/occ/data-0

The Child Care and Development Fund (CCDF), administered by HHS through the Office of Child Care (OCC) at the ACF, awards grants to states, territories, and tribes to provide child care subsidies for low-income working families and to fund quality improvement activities such as professional development for child care providers. Subsidized child care services are available to eligible families through certificates (vouchers), or grants and contracts with providers. Approximately 1.3 million children receive a child care subsidy from the CCDF program every month. As a block grant, this program offers states, territories, and tribes significant flexibility in designing their CCDF policies, including the ability to define eligibility and prioritize resources. OCC encourages states to leverage this flexibility to offer access to the most vulnerable populations, including families experiencing homelessness.

On November 19, 2014, the President signed into law the Child Care and Development Block Grant (CCDBG) Act of 2014, which reauthorized the CCDF. This reauthorization of CCDF

included significant changes in defining health and safety requirements for child care providers, outlining family-friendly eligibility policies, expanding quality improvement efforts, and ensuring parents and the public have transparent information about the child care choices available to them. One of these changes required states to report whether children receiving CCDF assistance are children experiencing homelessness, using the McKinney-Vento Homeless Assistance Act definition of homelessness.³⁰ Collecting this data will be important for tracking performance on serving children and families who are experiencing homelessness.

Maternal, Infant, and Early Childhood Home Visiting

https://mchb.hrsa.gov/maternal-child-health-initiatives/home-visiting-overview

The Maternal, Infant, and Early Childhood Home Visiting (MIECHV) Program, administered by the Health Resources and Services Administration (HRSA) in partnership with the ACF, supports voluntary, evidence-based home visiting programs for at-risk pregnant women and parents with children up to kindergarten entry. The MIECHV program was initially created in 2010 under the Patient Protection and Affordable Care Act (Public Law 111-148) and provides grants to states, tribes, and territories to establish programs that:

- Improve maternal and child health
- Prevent child abuse and neglect
- Promote positive parenting
- Support child development

These aims are achieved through regular meetings between a family and a trained professional or paraprofessional in the family's home. In FY 2018, the MIECHV Program served all 50 states, the District of Columbia, and five U.S. territories. Among the 55 awardees with available data, the Program served approximately 150,000 parents and children. In FY 2018, MIECHV awardees reported serving 2,261 adult participants experiencing homelessness. This accounts for approximately 3 percent of all adult participants served.

In 2019 HRSA awarded approximately \$351 million in funding to 56 states, territories, and nonprofit organizations. Awardees must invest the majority of funds received to implement

³⁰ While the *Improving Head Start for School Readiness Act* implemented by the U.S. Department of Health and Human Services relies on the McKinney-Vento Homeless Assistance Act definition of "homeless children and youths" found in section 725(2) of the Act (42 U.S.C. § 11434a(2))), the Child Care and Development Fund (CCDF) regulations also require its Lead Agencies to use the McKinney-Vento definition.

evidence-based home visiting models with up to 25 percent of funding available to support the implementation and evaluation of promising approaches.

The Education for Homeless Children and Youths program under the McKinney-Vento Homeless Assistance Act

https://www2.ed.gov/programs/homeless/index.html

Subtitle VII-B of the McKinney-Vento Homeless Assistance Act offers support for states, tribes, and outlying areas to ensure that children and youth experiencing homelessness have equal access to a free and appropriate public education. The McKinney-Vento Homeless Assistance Act was initially passed in 1987 and was most recently amended through the Every Student Succeeds Act in 2015. The program is administered by the U.S. Department of Education (ED).

In 2018–19, the Education for Homeless Children and Youths Program received \$85 million in Federal funding. Each year, ED allocates formula grants to states based on their share of Title I, Part A; the Bureau of Indian Affairs and outlying areas also receive funds. In turn, each state must distribute at least 75 percent³¹ of its grant to local educational agencies (LEAs) to facilitate educational success for children and youth experiencing homelessness through a competitive subgrant process.

LEAs may use subgrant funds for activities such as collaboration with other local entities and resolving challenges related to transportation, school records, and residency requirements. In each state, program funds also support a coordination office to monitor the needs of children and youth experiencing homelessness.³²

³¹ Under section 722(e)(1) of the McKinney-Vento Homeless Assistance Act (42 U.S.C. § 11432(e)(1)), states funded at the minimum level must distribute not less than 50 percent in subgrants to LEAs.

³² For more information, see: https://www2.ed.gov/programs/homeless/ehcyprogramprofile.pdf.



www.ed.gov